

MINISTERIO DE SANIDAD, SERVICIOS SOCIALES E IGUALDAD SECRETARÍA DE ESTADO DE SERVICIOS SOCIALES

DELEGACIÓN DEL GOBIERNO PARA LA VIOLENCIA DE GÉNERO

# 4<sup>TH</sup> ANNUAL REPORT BY THE NATIONAL OBSERVATORY ON VIOLENCE AGAINST WOMEN

### **EXECUTIVE REPORT**

Article 30.2 of Organic Law 1/2004, of 28 December 2004, on Comprehensive Protective Measures against Gender-based Violence (hereforth Comprehensive Law), sets out that the National Observatory on Violence against Women is responsible for drafting an annual report on the evolution of violence perpetrated against women in the terms in which it is referred to in Article 1.1 of the Comprehensive Law.

The Observatory's Plenary session approved the 4th Annual Report on 8 November 2011.

#### APPROVED AND PUBLISHED REPORTS

The National Observatory on Violence against Women's three previous Reports, approved in 2007 (I), 2009 (II) and 2010 (III), relate to information concerning gender-based violence referring, on the one hand, to the period before and after the Comprehensive Law came into effect, up to 2007 (I) and, on the other, to statistical information up to, respectively, 2008 (II) and 2009 (III).

The "System of indicators and variables on gender-based violence" were included in an Annex of the Observatory's 1st Report. The Observatory's 2nd Annual Report also included the results of research into "Processes and realities for women with disabilities due to gender-based violence", with the backing of the Government Department for Gender-based Violence, and the 3rd Annual Report also contained the "Report by the Research Task Force on the so-called Parental Alienation Syndrome (PAS)", which was the result of work carried out by a task force formed at the core of the Observatory.

With regard to statistical data, the number of indicators used has steadily grown from one report to the next, as have the resulting statistical variables, with a subsequent increase in data disaggregation.

Annual Reports 1-3 have been published in the Collection "Contra la Violencia de Género. Documentos" (Against Gender-based Violence. Documents) - both in hard copy and electronic formats. Their entire content has also been published in electronic format in English, and their respective executive summaries can be consulted in electronic format in Spanish, French and English. These can be consulted on the Equality section of the website of the Ministry of Health, Social Service and Equality.

### **4TH REPORT 2011: STRUCTURE AND CONTENT**

The Observatory's 4th Report, approved on 8 November 2011, consists of two chapters:

- Chapter 1: Statistical year-book on gender-based violence, drafted by the General Sub-directorate for the Prevention and Knowledge Management of Gender-based Violence, divided into 16 sections and one annex, with a data summary for each autonomous region and province.
- Chapter 2: Report by the Research Task Force on child victims of gender-based violence. This report was drafted by the Children's Group at the National Observatory on Violence against Women, made up of experts on gender-based violence and violence against children from varying disciplines and fields, and its objective is to raise the profile of children as direct victims of gender-based violence.

### **CHAPTER 1 - STATISTICAL YEAR-BOOK ON GENDER-BASED VIOLENCE**

The **Statistical Year-book** of the Observatory's 4<sup>th</sup> Annual Report provides available figures on gender-based violence for 2010 and, furthermore, the accumulated figures for previous years. It does so in such a way that the period of time addressed, studied and interpreted enables us to build up a greater and improved understanding of issues including the reality of gender-based violence in Spain, the behaviour of victims and aggressors, complaints of gender-based violence, the resources put at the disposition of victims of gender-based violence, and the way society's perception of gender-based violence has evolved.

Chapter 1 of the 16 sections making up Chapter 1, we should emphasize that changes have been made with respect to the 3<sup>rd</sup> Annual Report; we have now omitted the section corresponding to "900 210 021. Telephone helpline and online information and guidance service regarding policies of equality and men", while three new sections have been added: Section 3 on "Women victims of gender-based violence with active police assistance", including data from the Ministry of Interior; Section 6 on "Telephone Helpline for children and adolescents at risk"; and Section 16, which includes the results from the "Opinion polls on the way gender-based violence is dealt with in the

*media"*, carried out in 2009 and 2010 by the Government Office for Gender-based Violence, and using data from the 2009 survey of media professionals. Furthermore, the information in Section 12 dealing with "Gender-based Violence Offenders Serving Prison Sentences" has been extended with the inclusion of figures for those on remand. Further information has also been added regarding society's opinion of gender-based violence with, furthermore, increases in the number of people surveyed and survey type; analysis of the CIS monthly indicators is maintained (section 14) as is that of the Government Office for Gender-based violence's online polls (section 15), while, as was mentioned earlier, a third survey has been added (section 16).

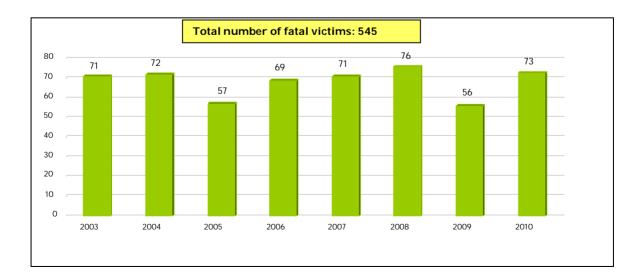
What follows is a summary of the content of the Observatory's 4<sup>th</sup> Annual Report, in the order in which it appears in the report, focusing primarily on the overall figures for Gender-based Violence in Spain in 2010.

### 1. Fatal victims of Gender-based violence. 1 January 2003 to 31 December 2010.

Source of data: Government office for Gender-based violence (Secretariat of State for Equality. Ministry of Health, Social Services and Equality).

<u>Number of fatal victims</u>: The total number of female victims of gender-based homicide in 2010 was 73; and the total from 2003-10 was 545. More than half of the women killed in Spain during that period died at the hands of their partners or ex-partners.

In the pattern illustrated in the following graph we can observe the fluctuation in the number of women murdered by their partners or ex-partners, with 2009 standing out as the year with the least fatal victims out of the past eight years.



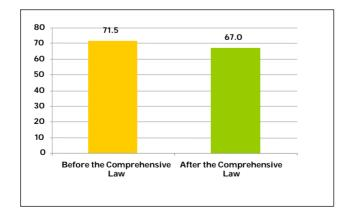
<u>Complaints by victims</u>: Of the 73 victims who died of gender-based violence in 2010, only 30.1% (22 women) had previously reported their perpetrators. Furthermore, 17 victims had applied for protective measures, with 14 of them receiving said measures.

With regard to the legal proceedings carried out in courts of justice prior to the crimes, we should highlight that of the 345 women killed as the result of gender-based violence from 1 January 2006 to 31 December 2010, the only period for which said information is available, only 97 perpetrators (28.1%) had been reported for abuse, while 248 (71.9%) had not been.

What continues to be vital is to improve the systematic and comprehensive collation of data in order to find out why there were prior complaints in only 28% of cases; why some women withdrew their complains when it was clear that abuses existed; and why in some cases there was a lack of continuity throughout the complaint process, or where having reported abuse women did not then ask for protective measures. Equally, we need to know how the killings might have been avoided in those cases in which the victims were provided with protective measures.

The persistence of the crimes and the variability in their levels over a lengthy period brings into relief the fact that gender-based violence, in its most brutal manifestation, is a phenomenon that follows a sporadic pattern affecting the entire country. Each death has a substantial impact on the figures and their distribution.

If we compare the annual average of gender-based homicides in those years leading up to and subsequent to the Comprehensive Law coming into effect, we observe a drop in the number of offenses.



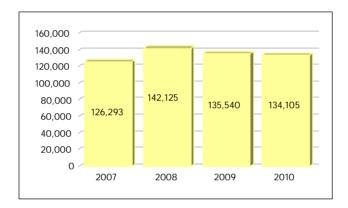
We do not feel it is enough, however, simply to evaluate the efficiency of the Comprehensive Law based on the figures of female victims of gender-based homicide, given that it is not possible to

come up with a specific figure for those women whose lives have been saved as a result of the resources that the Comprehensive Law provides them with.

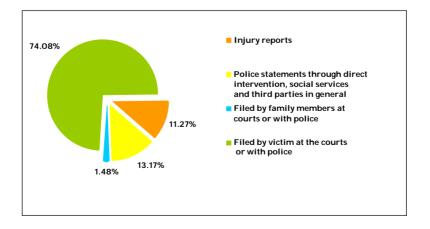
### 2. Complaints of gender-based violence. 1 January 2007 to 31 December 2010

Source of data: Spanish General Council of the Judiciary.

In 2010 a total of 134,105 reports of gender-based violence went to court, which means an average of 11,175 per month, and a daily average of 367. This means a slight drop (1.1%) in the numbers compared with 2009.



Of the **538,063** complaints that went to court from 2007-10, 398,588 were filed directly by the victims of gender-based violence either with the courts or the police, 70,875 came from police statements as a result of direct police intervention or that of social services and third parties, with 60,627 originating from injury reports, and 7,973 from the victims' family members.

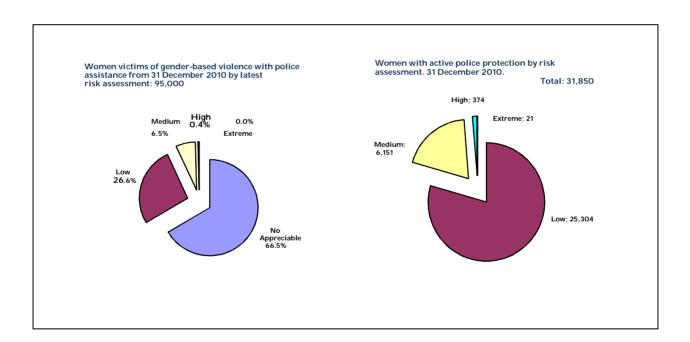


### 3. Female victims of gender-based violence with active police assistance. 31 December 2010.

Source of data: Government Office for Gender-based Violence (Secretariat of State for Equality. Ministry of Health, Social Services and Equality).

As of 31 December 2010, **95,601** female victims of gender-based violence were receiving police assistance from the State Law Enforcement Agencies, being considered as active cases of this type of violence. Of these, **601** women were awaiting assessment. From the most recent assessments of each case it was concluded that **31,850 women** were risk victims, and received both police assistance and active police protection. In **63,150** cases the final assessment came back with the conclusion of there being no appreciable risk.

What can be concluded from the above is that for each million women aged 15 and over residing in Spain, **1,559** were victims at risk of suffering further gender-based violence and, as a result, in receipt of active police protection.



#### 4. Judicial data on gender-based violence. 31 December 2010.

Source of data: Ministry of Justice.

<u>Specialised courts</u>: As of 31 December 2010 there were **461** functioning Courts dealing with violence against women, of which 106 were exclusively Courts for Violence against Women, and 355 were general courts compatible with other cases.

<u>Criminal Courts and Provincial Court Rooms</u>: Furthermore, as of 31 December 2010 there were **17** specialised Criminal Courts and **69** Provincial Court Rooms exclusively given over to dealing with cases involving violence against women in the terms set out in Article 1 of the Comprehensive Law.

<u>Free legal assistance</u>: During 2010, **7,764** women received free advice from the legal assistance service in those areas managed by the Ministry of Justice.

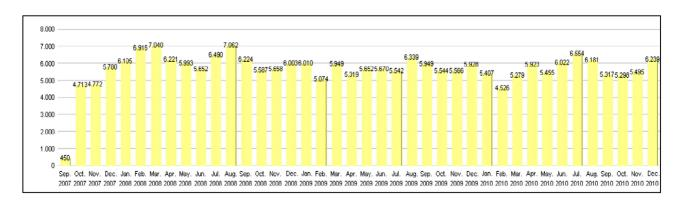
<u>Comprehensive Forensic Assessment Units</u>: In 2010, there were **10** functioning comprehensive forensic assessment units and **26** psychosocial teams working in those areas managed by the Ministry of Justice.

### 5. 016 – Helpline for information and legal advice on gender-based violence. 3 September 2007 to 31 December 2010.

Source of data: Government Office for Gender-based Violence (Secretariat of State for Equality. Ministry of Health, Social Services and Equality).

In 2010, **67,696 calls regarding gender-based violence** were dealt with by the telephone helpline for information and legal advice on gender-based violence (Tel: 016). These figures mean a slight drop (1.2%) on the previous year (68,542).

The figure for calls dealt with regarding gender-based violence from 3 September 2007 to 31 December 2010 stood at **226,904** (see following graph).



In terms of 016 callers since the service became available, we note that calls made by service

users account for 75.9% of the total number of calls made, with 21.4% of calls being made by family members and friends, and 2.7% by professionals.

	то	TAL	20	07	20	08	20	09	20	10
	TOTAL	Vertical %	No.	Vertical %						
TOTAL	226,904	100.0%	15,715	100.0%	74,951	100.0%	68,542	100.0%	67,696	100.0%
Users	172,208	75.9%	12,870	81.9%	59,801	79.8%	52,361	76.4%	47,176	69.7%
Families and friends	48,533	21.4%	2,428	15.5%	13,219	17.6%	14,374	21.0%	18,512	27.3%
Others	6,163	2.7%	417	2.7%	1,931	2.6%	1,807	2.6%	2,008	3.0%

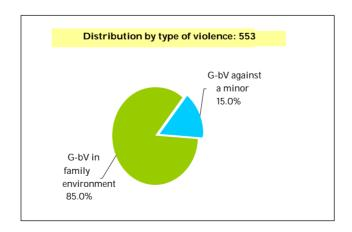
### 6. Tele-assistance for children and adolescents at risk. January to December 2010.

Source of data: Government Office for Gender-based Violence (Secretariat of State for Equality. Ministry of Health, Social Services and Equality).

As of 2010 we now have information regarding calls made to the "Child and Adolescent Helpline", which provides a response to the problems and needs of young boys and girls and adolescents at risk, and the "Adult and Family Line" aimed at adults who need guidance in helping minors they know. This service provides guidance and support in psychological, social and legal areas.

The total number of calls dealt with regarding gender-based violence in **2010** was **553**:

- 83 calls regarding gender-based violence situations in which the direct victim is a minor.
- 470 calls dealing with situations involving minors in a family environment in which a woman is the victim of gender-based violence.



The average age of minors affected by situations involving gender-based violence is **16**, while that of minors in environments involving violence is **10**.

With regard to aggressors identified in calls made by children living in environments involving gender-based violence, 90% corresponded to the fathers of the minors, followed by the current partners or husbands of the mothers (7%)

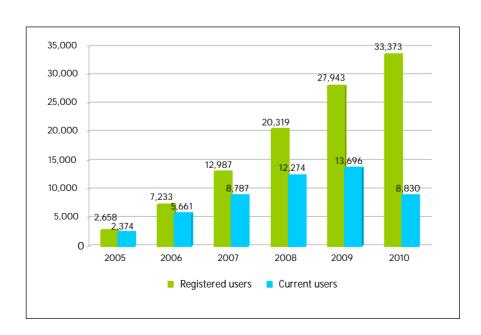
### 7. Users of the tele-assistance and protection service for victims of gender-based violence (ATENPRO). December 2005 to December 2010

Source of data: IMSERSO (Institute of the Elderly and Social Services) and the Government Office for Gender-based Violence (Ministry of Health, Social Services and Equality).

Since it became available, and up to the end of 2010, a total of 33,373 women used this service.

Current user levels of this service grew steadily from 2005-09 but, during rationalisations in 2010, which resulted in the termination of those tele-services which had not been used for some months and others with which it was not possible to contact, current user levels have fallen significantly.

As of 31 December 2010, the number of women using the tele-assistance and protection service for victims of gender-based violence stood at 8,830, 35.5% down on the figure for the end of 2009 (13,696).



8. Employment contracts for female victims of gender-based violence with subsidised employer Social Security contribution rates (1 January 2003 to 31 December 2010) and employment contracts for substituting victims of gender-based violence (1 January 2005 to 31 December 2010).

Source of data: Spanish State Employment Public Service, SPEE (Ministry of Labour and Immigration).

From 1 January 2003 to 31 December 2010 a total of 2,764 subsidised employment contracts were recorded for victims of gender-based violence, of which 395 were formalised in 2010, 152 permanently and 243 temporarily.

From 1 January 2005 to 31 December 2010 the total figure for employment contracts for substituting victims of gender-based employment stood at 490, with 126 relating to the past year.

9. Victims of gender-based violence claiming the labour-market insertion benefit (Renta Activa de Inserción; RAI). 1 January 2006 to 31 December 2010.

Source of data: Spanish State Employment Public Service (Ministry of Labour and Immigration).

In 2010 a total of **25,512** working victims of violence received the labour-market insertion benefit, 15.9% up on the 2009 levels.

	TOTAL CLAIMANTS	Annual Variation	Accumulated Variation	Monthly Average
2006	10,924	-	-	5,673
2007	13,291	21.7%	21.7%	7,602
2008	16,883	27.0%	54.5%	9,445
2009	22,010	30.4%	101.5%	13,461
2010	25,512	15.9%	133.5%	15,840

Meanwhile, from January 2005 to December 2010 a total of **7,864** victims of gender-based violence received aid for changing address.

### 10. Those receiving the financial aid established in Article 27 of the Comprehensive Law. 1 January 2006 to 31 December 2010.

Source of data: Government Office for Gender-based violence. (Secretariat of State for Equality. Ministry of Health, Social Services and Equality).

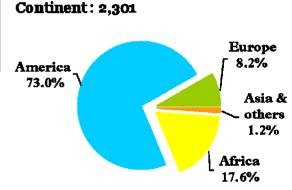
From 2006 to the close of 2010, the Government Office for Gender-based violence had recorded the granting of financial aid to a total of **1,044** victims of gender-based violence, as established in Article 27 of the Comprehensive Law, of which 220 related to 2010.

### 11. Temporary residence and work permits granted to foreign victims of gender-based

## violence. Figures recorded from 2005 until 31 December 2010.

Source of data: Ministry of Territorial Policy and Public Administrations.

From 2005 until December 2010 a total of **2,301** foreign victims of gender-based violence aged 16 and over were granted temporary residence and work permits, of which 823 relate to 2010.



The native continent of origin of these women being granted temporary residence and work permits is illustrated in the pie-chart, opposite.

### 12. Gender-based violence offenders serving prison sentences. 31 December 2010.

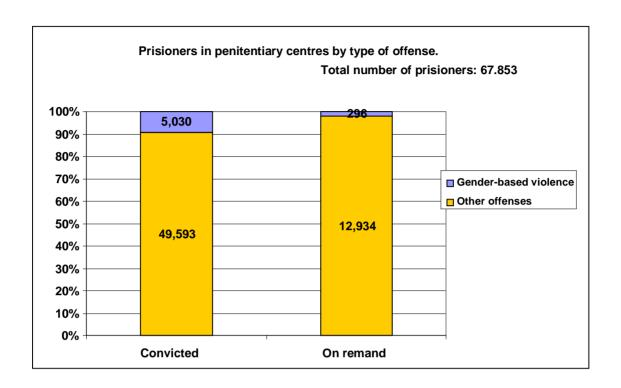
Source of data: Directorate General of Penitentiary Centres (Ministry of Interior).

As of 31 December 2010 the total number of male offenders serving sentences in penitentiary centres stood at 54,623, of which **5,030**<sup>1</sup> were serving sentences for gender-based violence

offenses (9.2%). In 2009 this figure stood at 4,734, which means a rise in the past year of 6.3% (296 more offenders)

<sup>&</sup>lt;sup>1</sup> Neither of these prisoner figures includes penitentiary centres in Catalonia.

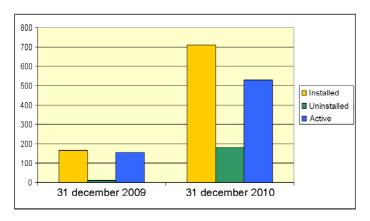
In addition, **13,230** men were on remand, of which 296 related to gender-based violence offenses (24.3% for manslaughter or murder of partners or ex-partners), a figure which accounts for 2.7% of all men on remand.



### 13. Electronic system for the monitoring of restraining orders for gender-based violence.

### 24 July 2009 to 31 December 2010

Source of data: Government Office for Gender-based Violence (Secretariat of State for Equality. Ministry of Health, Social Services and Equality).



In the period between the electronic system for the monitoring of restraining orders for gender-based violence coming into effect on 24 July 2009 and 31 December 2010, a total of 710 pairs of electronic devices were installed. Of these 182 had been uninstalled by the end of

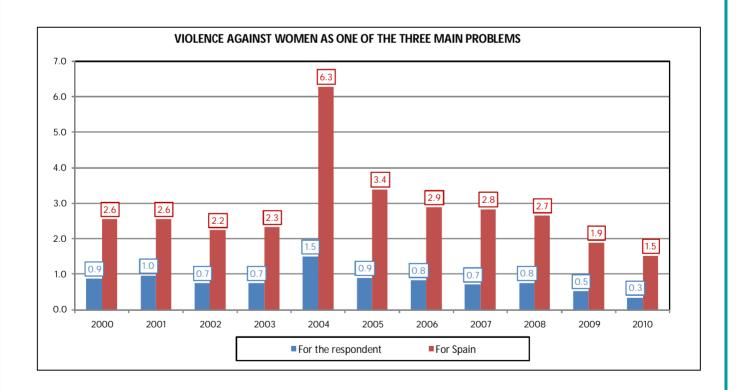
2010, which means that the number of active devices as of 31 December 2010 stood at 528.

### 14. Social perception of violence against women. September 2000 to December 2010.

Source of data: Spanish Centre for Sociological Research (CIS).

Month after month a small section of the populace expresses the opinion that violence against women is one of the three main problems in Spain as well as being one of their own three main personal problems. The fluctuations in the results obtained, which were greatest in 2004 and 2005, the period when the Comprehensive Law was being prepared and approved prior to coming into effect are due, in all likelihood, to the fact that the subject of gender-based violence benefited from a raised profile at that time with the media emphasizing the problem's nature as a specific phenomenon, as well as the need to introduce tailor-made measures to eradicate it. The figures relating to 2010 have not altered this trend.

From September 2000 to December 2010 the number of surveys carried out stood at 280,622, with a monthly average of 2,483 interviews. 2.8% of those surveyed (7,987) claimed that violence against women was one of the three main problems in Spain, and 0.8% (2,236) said that it was one of their three main personal problems.



Men and women have different perceptions of this phenomenon, as the latter perceive it more intensely. As such, of the 7,987 survey respondents during the period under review who named

violence against women as one of the three main problem's in Spain, 71.2% were women and just 28.8% were men.

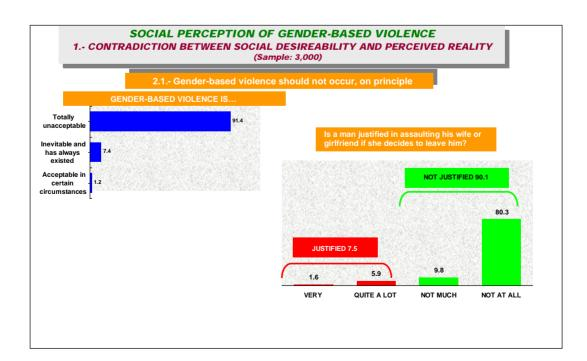
#### 15. Opinion polls on gender-based violence. June 2009 /June 2010.

Source of data: Government Office for Gender-based Violence (Secretariat of State for Equality. Ministry of Health, Social Services and Equality).

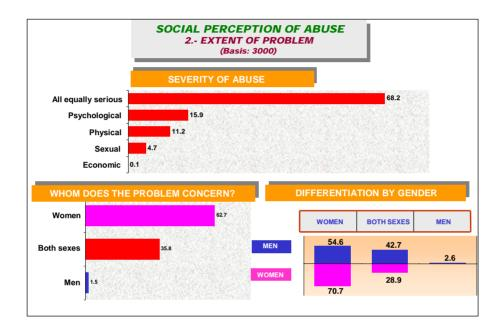
In June 2009 the Government Office for Gender-based Violence carried out an internet opinion poll on gender-based violence, which it carried out again in June 2010 using basically the same questionnaire. Analysis of the main findings, compared with those of 2009, has been undertaken in collaboration with the sociologist Fernando González Hermosilla. The total number of surveys carried out comes to **3,000**; 1,000 in 2009 and 2,000 in 2010.

The most significant conclusions on the configuration of current opinion regarding gender-based violence may be grouped together into two main blocks:

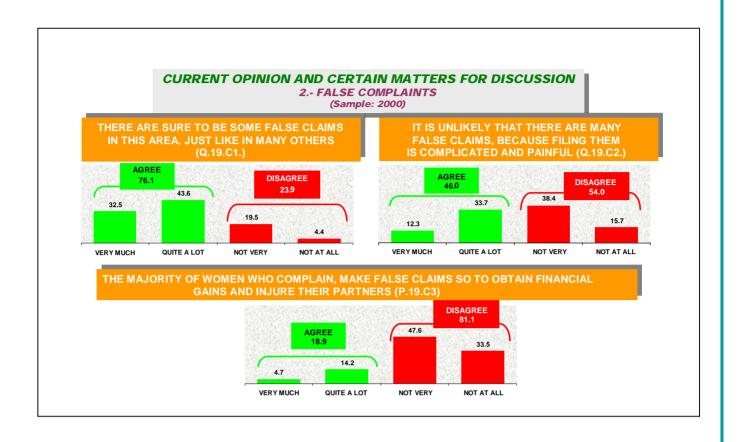
- 1. Configuration of current opinion on gender-based violence
- Despite the fact that **rejection of gender-based violence has become universal, on grounds of principle** (91.4%), public opinion holds that it is not limited to a few isolated cases but, rather, that we are witnessing **a fairly widespread phenomenon in Spain** (87%), **which is currently showing no signs of abating**.



Even where there is a majority perception that the problem is fairly widespread, only a small minority (10%) claim to have had personal everyday experience of it: female friends, working environment, own experience. This leads us to conclude that victims of gender-based violence continue to conceal their abuse on a daily basis from their most intimate surroundings.

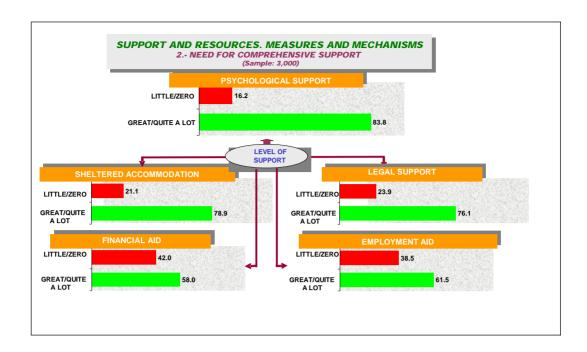


- Even though a significant minority (35.8%) feel that gender-based violence is a problem shared equally by both sexes, **the majority** (62.7%) **still see it as something that mainly concerns women**. An opinion which is particularly prevalent among women themselves.
- Even though 81.1% of those surveyed in 2010 disagree with the opinion that the majority of women's complaints are false, 76.1% agree that the level of false claims in this area is likely to be similar to levels in many other areas; however, a not inconsiderable minority (12.3% of women and 16.1% of men) feel that many women misuse the Law, which is meant to protect them, by filing false complaints.



### 2. - Main reasons explaining why women do not report abuse:

- A significant majority (79.6%) feel that the main reasons why many women do not report abuse are fear and shame, which lead them to keep abuses hidden from the world around them.
- Even when increased priority is given to the measures concerning the urgency of escaping a situation of abuse (psychological, legal and housing support), over those which could safeguard the sustainability of this escape (financial support and employment aid), the need to provide victims with comprehensive aid is a conclusion that is backed up by the majority of our respondents.



- Even though we can identify significant differences between the sexes in terms of **the most efficient mechanisms to combat gender-based violence**, given that men stress education (62.6% vs. 47.4%), while women emphasise harsher penalties (28.9% vs. 17%), we do find that in both cases the social approach prevails, with both men and women highlighting **education and social awareness**.
- Even though a significant majority (60.8%) exonerate victims for their situation, almost half of men (45.3%) and 28.6% of women consider them to be responsible for the abuses they receive in those cases where they continue to live with their aggressors.
- Even though one can observe considerable levels of convergence between men and women in most of their responses, an overall analysis does however make it clear that men have a more condescending approach to the problem.

### 16. Surveys on the way gender-based violence is handled in the media. November 2009/ November 2010.

Source of data: Government Office for Gender-based Violence (Secretariat of State for Equality. Ministry of Health, Social Services and Equality).

In 2009 and 2010 the Government Office for Gender-based Violence carried out two online opinion polls regarding the way the media handles gender-based violence. The analysis of the

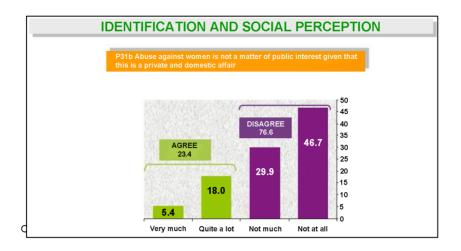
results of both polls was complemented by more than 900 interviews with media professionals on the same subject, and was drafted with the collaboration of the sociologist Fernando González Hermosilla. The aim of these surveys was to reveal the points of view both of those who actively transmit the news (media professionals) and of those who are passive recipients of them (the general, non-professional public).

In this section reference is made, on the one hand, to the "general public" (non professionals), and on the other to "media professionals". The number and profile of those individuals surveyed (or providing information) were as follows:

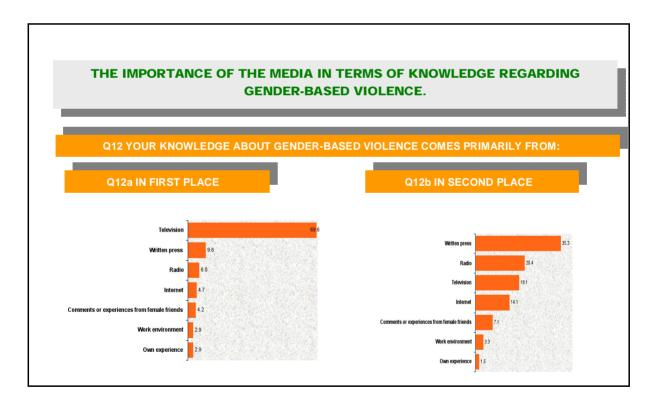
- <u>"General public"</u> of non-media professionals: 3,009 individuals, mostly Spanish (95.5%), mostly professionally active (79.4%), largely aged 26-45 (60.5%) and equally balanced between the sexes.
- Media professionals. 948 professionals. Taken from across all forms of media in the following proportions: 31.4% print media; 15.5% television; 14.1% radio, 11.8% press offices dealing with the subject area, and just 5.1% from the internet. In terms of sex, women represent almost 60%, with men making up 40%, and in terms of age, almost 60% were from the 31-50 year-old bracket.

The main conclusions were as follows:

- The term most often used to define a man's abuse of his partner or ex-partner is gender-based violence: (65% with two reply options) followed by "domestic violence" (around 30%), with those approaching the subject more informally opting for "violence against women" and others going further by stressing the "macho" element of said behaviour with the term "male violence".
- A marked majority of the survey sample of non professionals (76.6%) openly rejected the domestic nature of the problem, seeing gender-based violence as a matter of public interest. 85.8% of professionals and 84.1% of non professionals expressed agreement with the notion that cases of gender-based violence should be treated as human rights offenses.

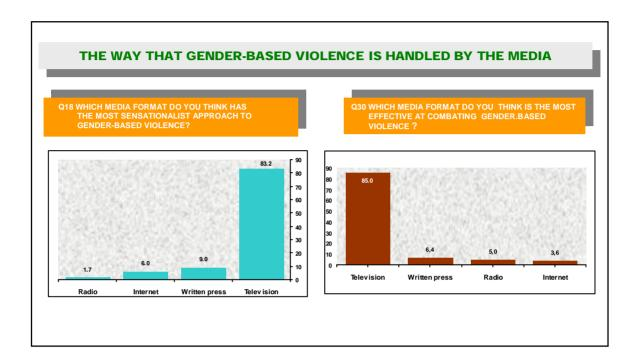


Around 95% of the general public surveyed felt that **the media** was the main source of information on gender-based violence. In fact, television, radio and the printed press account for 85.1% of the first-choice answers and 73.8% of second choices. Backing this up 87.7% of the sample felt that "**the media is the fundamental source of information on gender-based violence**".

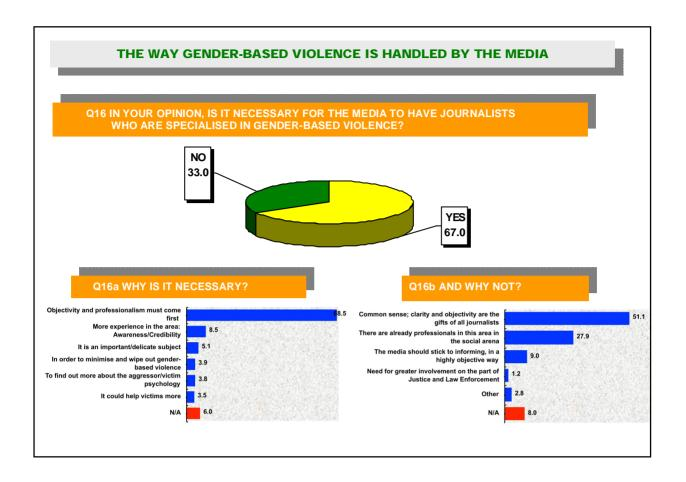


The majority opinion is that the issue is not given a great deal of coverage in the media. In fact a vast majority of the non-professional population feel that the media doesn't pay the issue much attention (78.9%). And it is significant that this percentage goes up to 91.2% among media professionals.

Television figures as the media format which is seen as having the most sensationalist approach to the subject of gender-based violence (82.3%), but it also continues to be the one that is perceived as being the most effective in combating it (85%).

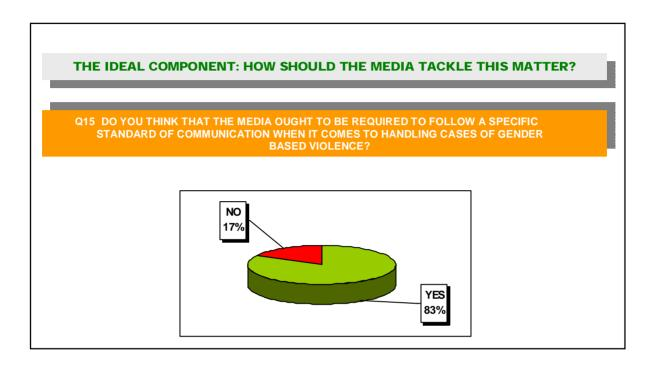


The general public and media professionals agree with the notion that objectivity on the part of the media in **the way it handles gender-based violence is related to the ability of media professionals to do so**. And therefore the majority of both groups believe that the media should include specialised professionals (70.2% of media professionals; 67% of general public) and that special training on how to handle this kind of news item should be given in media studies courses at schools and universities (81% and 71.8% for each group, respectively).



- 95.6% of professionals and 84.5% of non professionals express a strong expectation of positive news stories about women escaping cycles of gender-based violence being publicised; something that is currently lacking.
- Where we can find the greatest disparity between the opinions of the two groups surveyed is on answering the question of whether the suicide of the aggressor is a relevant piece of information when covering news of this type. 74.3% of the survey sample of the general public felt that it was not. On the other hand, 62.4% of media professionals felt that this information was indeed relevant. And we should not ignore the fact that between 35% and 40% of both groups felt that the media sometimes presents victims as responsible for their own abuse.
- 83% of non professionals and 81.1% of professionals also agree that the media should be forced to comply with specific communications standards when handling cases of gender-based violence. This requirement, shared by a large majority of both groups, has two sides to it; on the one hand it points to the insufficient objectivity and marked sensationalism attributed to the media in the way it communicates this kind of news,

while on the other it makes a nod to the media's social awareness of the phenomenon and the important role assigned to it in either preventing or inciting similar cases of abuse.



In this context, with a demand to comply with certain standards in a subject area that involves an inherent risk, the general public highlighted specific suggestions regarding:

- Things to avoid when handling news stories involving gender-based violence:
  - o 69.9% mentioned any morbid details of the crimes or abuses.
  - 44.8% felt that one should avoid any justification of the aggressor's
     acts by relating them to traumas, illnesses or addictions.

### Things to encourage:

 The majority of responses point to respecting victim privacy and data protection, or highlight information regarding victim rights and where to go for advice/help (62% and 61% respectively).

- Around the 55% mark we find opinions which highlight the need to promote the recognition and identification of abuses of women, or to mention positive pieces of information regarding victim protection and the processes involved in escaping abuse situations.
- While a significant majority (86.4%) of those surveyed did not think it was right for the media to publicise information that would identify the victim, a marked majority, though rather less (72.5%) did think it was right to publicise information identifying the abuser.

- COMMP		SECRETARIA DE ESTADO DE IGNALIDAD	TOT	AL
* GORBANO	MINISTERIO DE SANICAD, POLÍTICA SOCIAL E IGUALDAD	DEJENACIONEL GOMPANO NATA JA WOLDHOADE GÉNERO	Vertical %	Number
POPULATION - 1 January	2010		100.0	47,021,03
Total population		1	43-4	20,425,182
Women aged 15 and over				
COMPLAINTS OF GENDER	R-BASED VIOLENCE - Ja	anuary 2007 to De	cember 2010	
2007				126,29
2008				142,12
2009				135,54
2010				134,10
WOMEN WITH ACTIVE PO	DLICE ASSISTANCE 31 I	December 2010		
Total number of women with a assistance	ctive police		100.0	95-597
Women with active police protection	Ω		33-3	31,850
PRISONERS SERVING SENTE 31 December 2010	NCES IN PENITENTIARY C	ENTRES FOR GEND	ER-BASED VIOLENCE	EOFFENSES
				5,030
ELECTRÓNIC MONITORIS	NG DEVICES FOR GENE	ER-BASED VIOLE	ENCE	
Number of active devices as of	31 December 2010			521
016 - CALLS REGARDING ASSISTANCE AND LEGALA	DVICE SERVICE.	ENCE DEALT WIT	H BY THIS TELE-	
3 September 2007 to 31 De Total number of calls	cember 2010	1	100.0	226,90
Made by user			75-9	172,20
Made by friend/fi			21.4	48,53
Made by other pe	non		2.7	6,16
ATENPRO Users (Tele-assi December 2010	stance and protection se	ervice for victims	of gender-based vio	lence) - 31
Registrations since 2005		1	100.0	33-37
Unregistered			73-5	24.54
	nber 2010			33-37: 24-54: 8,830
Unregistered			73-5	24.54
Unregistered Registered users as of 31 Decen ECONOMIC AND LABOUR	RIGHTS	olence. 2003 - Decem	73-5 26-5	24.54 8,830
Unregistered Registered users as of 31 Decen ECONOMIC AND LABOUR Subsidised contracts for female	RIGHTS victims of gender-based vic		73-5 26-5 26-5 ber 2010	24.54
Unregistered Registered users as of 31 Decem  ECONOMIC AND LABOUR  Subsidised contracts for female  Contracts for substituting fema	RIGHTS victims of gender-based victims of gender-based v	violence. 2005 - Dece	73-5 26-5 ber 2010 mber 2010	24.54 8,83 2,76
Unregistered Registered users as of 31 Decen ECONOMIC AND LABOUR Subsidised contracts for female Contracts for substituting fema	RIGHTS victims of gender-based victims of gender-based v	violence. 2005 - Dece	73-5 26-5 ber 2010 mber 2010	24.54 8,83 2,76
Unregistered Registered users as of 31 Decen ECONOMIC AND LABOUR Subsidised contracts for female Contracts for substituting fema Female victims of gender-bases 2006 2007	RIGHTS victims of gender-based victims of gender-based v	violence. 2005 - Dece	73-5 26-5 ber 2010 mber 2010	24,54 8,83 2,76 49 10,924 13,29:
Unregistered Registered users as of 31 Decem  ECONOMIC AND LABOUR Subsidised contracts for female Contracts for substituting fema Female victims of gender-based 2006 2007 2008	RIGHTS victims of gender-based victims of gender-based v	violence. 2005 - Dece	73-5 26-5 ber 2010 mber 2010	24.54 8.83 2.76 49 10.924 13.29 16.88
Unregistered Registered users as of 31 Decen ECONOMIC AND LABOUR Subsidised contracts for female Contracts for substituting fema Female victims of gender-bases 2006 2007	RIGHTS victims of gender-based victims of gender-based v	violence. 2005 - Dece	73-5 26-5 ber 2010 mber 2010	24.54 8.83 2.76 49 10.924 13.29 16.88 22.010
Unregistered Registered users as of 31 Decen ECONOMIC AND LABOUR Subsidised contracts for female Contracts for substituting fema Female victims of gender-bases 2006 2007 2008 2009 2010	RIGHTS victims of gender-based victims of gender-based v le victims of gender-based v i violence claiming the labor	violence. 2005 - Dece ur-market insertion b	73-5 26-5 ber 2010 mber 2010	24.54 8.831 2.76 49 10.922 13.29 16.88; 22.016 25.51:
Unregistered Registered users as of 31 Decem ECONOMIC AND LABOUR Subsidised contracts for female Contracts for substituting female Pemale victims of gender-based 2006 2007 2008 2009 2010 Aid for change of address. Janu	RIGHTS victims of gender-based	violence. 2005 - Dece ur-market insertion b	73-5 26-5 ber 2010 mber 2010	24,54 8,83 2,76 49 10,924 13,29 16,88 22,016 25,51 7,86
Unregistered Registered users as of 31 Decen  ECONOMIC AND LABOUR Subsidised contracts for female Contracts for substituting female Pemale victims of gender-bases 2006 2007 2008 2009 2010 Aid for change of address. Janu Pinancial aid granted, Art. 27 Comp Requests granted	RIGHTS victims of gender-based	violence. 2005 - Dece ur-market insertion b	73-5 26-5 ober 2010 mber 2010 penefit (RAI)	24,54 8,831 2,76 499 10,924 13,29; 16,88; 22,01( 25,51; 7,86
Unregistered Registered users as of 31 Decem  ECONOMIC AND LABOUR Subsidised contracts for female Contracts for substituting female Female victims of gender-bases 2006 2007 2008 2009 2010 Aid for change of address. Janu Financial aid granted, Art. 27 Comp Requests granted TEMPORARY RESIDENCE AN	RIGHTS victims of gender-based	violence. 2005 - Dece ur-market insertion b	73-5 26-5 ober 2010 mber 2010 penefit (RAI)	24.54 8.830 2,760 490 10,924 13,291 16,883 22,010 25,512 7,866
Unregistered Registered users as of 31 Decen  ECONOMIC AND LABOUR Subsidised contracts for female Contracts for substituting female victims of gender-bases 2006 2007 2008 2009 2010 Aid for change of address. Janu Pinancial aid granted, Art. 27 Comp Requests granted TEMPORARY RESIDENCE AN VIOLENCE	RIGHTS victims of gender-based	violence. 2005 - Dece ur-market insertion b	73-5 26-5 ober 2010 mber 2010 penefit (RAI)	24,54 8,83 2,76 49 10,924 13,29 16,88 22,010 25,51 7,86 1,044
Unregistered Registered users as of 31 Decem  ECONOMIC AND LABOUR Subsidised contracts for female Contracts for substituting female Pemale victims of gender-bases 2006 2007 2008 2009 2010 Aid for change of address. Janu Pinancial aid granted, Art. 27 Comp Requests granted  TEMPORARY RESIDENCE AN VIOLENCE March 2005 to December 2010	RIGHTS victims of gender-based	violence. 2005 - Dece ur-market insertion b	73-5 26-5 bber 2010 mber 2010 enefit (RAI)	24.54 8.830 2,760 490 10,924 13,291 16,883 22,010 25,512 7,866
Unregistered Registered users as of 31 Decem ECONOMIC AND LABOUR Subsidised contracts for female Contracts for substituting female Pemale victims of gender-based 2006 2007 2008 2009 2010 Aid for change of address. Janu	RIGHTS  victims of gender-based victims of gender-base	violence. 2005 - Dece ur-market insertion b	73-5 26-5 bber 2010 mber 2010 cenefit (RAI)	24.54 8.836 2.76 499 10.924 13.291 16.883 22.016 25.512 7.866 1.044
Unregistered Registered users as of 31 Decem  ECONOMIC AND LABOUR Subsidised contracts for female Contracts for substituting fema  Female victims of gender-based 2006 2007 2008 2009 2010 Aid for change of address. Janu Financial aid granted, Art. 27 Comp Requests granted  TEMPORARY RESIDENCE AN VIOLENCE to December 2010 1 January 2010 to 31 December	RIGHTS  victims of gender-based victims of gender-base	violence. 2005 - Dece ur-market insertion b	73-5 26-5 bber 2010 mber 2010 cenefit (RAI)	24,54 8,83 2,76 49 10,929 16,88 22,01 25,51 7,86 1,04



	1	OTAL	An	dalusia	Andalusia %
ANDALUSIA	Vertical %	Number	Vertical %	Number	of TOTAL
POPULATION - 1 January 2010					
Total population	100.0	47,021,031	100.0	8,370,975	17.8
Women aged 15 and over	43-4	20,425,182	42.6	3.563,470	17-4
COMPLAINTS OF GENDER-BASED VIOLENCE - Januar	y 2007 to	December 20	10		
2007		126,293		28,266	22.4
2008		142,125		29,102	20.5
2009		135,540		26,838	19.8
2010		134,105		27,693	20.7
WOMEN WITH ACTIVE POLICE ASSISTANCE 31 December 2010	•				
Total number of women with active police assistance	100.0	95.597	100,0	25,129	26.5
Women with active police protection	33-3	31,850	34,8	8,754	27.7
PRISONERS SERVING SENTENCES IN PENITENTIARY CENTRE 2010	S FOR GEN	DER-BASED V	IOLENCE O	FFENSES 31 De	reember
	100.0	5,030	100.0	1,267	27.2
ELECTRONIC MONITORING DEVICES FOR GENDER-B	ASED VIO	LENCE			
Number of active devices as of 31 December 2010					86
016 – GENDER-BASED VIOLENCE CALLS DEALT WITH 3 September 2007 to 31 December 2010	BY TELE-	ASSISTANCE	AND LEG	AL ADVICE S	SERVICE,
Total number of calls	100.0	226,904	100.0	36,958	16.3
Made by user  Made by friend/family members	75-9	172,208	74.2	27,429	15-9
Made by other persons	21.4	48,533 6,163	23.0	8,501 1,028	17.5 16.8
ATENPRO USERS (Tele-assistance and protection service	e for victi	ms of gender-	based vio	lence) =	
31 December 2010		00.000			
Registered since 2005 Unregistered	100.0 73.5	33,373 24,543	74.6	5,913 4,410	17.7
Registered users as of 31 December 2010	26.5	8,830	25-4	1,503	17.0
ECONOMIC AND LABOUR RIGHTS					
Subsidised contracts for female victims of gender-based viole	noe. 2003		10		
Subsidised contracts for substituting female victims of gender-ba	sed violeno	2,764	nher 2010	810	29.3
		490		43	8.8
Female victims of violence claiming the labour-market insertion benefit (R. 2006	AI)	10,924	ı	4,124	37.8
2007		13,291		4,867	36.6
2008		16,883		5.955	35-3
2009		22,010 25,512		7,850	32.8 30.8
Aid for change of address January 2005 to December 2010		-001-		19000	30.0
Financial aid granted, Art. 27 Comprehensive Law, 2006 to 31 December	2010	7,864		2,271	28.9
Requests granted		1,044		218	20.9
TEMPORARY RESIDENCE AND WORK PERMITS GRANTED TO	FOREIGN		NDER-BAS	ED VIOLENCE	
March 2005 to December 2010	100.0	2,301	100.0	374	16.3
1 January 2010 to 31 December 2010	35.8	823	37-4	140	17.0
FATAL VICTIMS OF GENDER-BASED VIOLENCE					
1 January 2003 to 31 December 2010	100.0	545	100.0	110	20.2
1 January 2010 to 31 December 2010	13.4	73	15-5	17	23.3

ADJCON	7	TOTAL		ragon	Aragon %	
ARAGON	Vertical X	Number	Vertical N	Number	of TOTAL	
POPULATION - 1 January 2010						
Total population Women aged 15 and over	100.0	47,021,031 20,425,182	100.0 43.5	1,347,095 585,408	2.9	
COMPLAINTS OF GENDER-BASED VIOLENCE - January 2007 to December 2010						
2007	, 200, 10	126,293		2,853	23	
2008		142,125		3,336	23	
2009		135,540		2,848	21	
2010		134,105		2,573	1.9	
WOMEN WITH ACTIVE POLICE ASSISTANCE 31 Decem	ber 2010					
Total number of women with active police assistance Women with active police protection	100.0	95.597 31,850	100.0	1,997	0.8	
PRISONERS SERVING SENTENCES IN PENITENTIARY	000					
December 2010						
	100.0	5,030	100.0	121	2.6	
ELECTRONIC MONITORING DEVICES FOR GENDE	R-BASED VIO	DLENCE				
Number of active devices as of 31 December 2010					8	
016 - GENDER-BASED VIOLENCE CALLS DEALT W	TTH BY TELE	-ASSISTANCI	E AND LE	GAL		
ADVICE SERVICE,						
3 September 2007 to 31 December 2010 Total number of calls	100.0	226,904	100.0	4,512	20	
Made by user	75-9	172,208	73.8	3,331	1.9	
Made by friend/family members	214	48,533	219	987	20	
Made by other persons	27	6,163	43	194	3.2	
ATENPRO USERS (Tele-assistance and protection so 31 December 2010	ervice for victi	ims of gender-	based vio	lence) -		
Registered since 2005	100.0	33,373	100.0	187	0.6	
Unregistered.	73-5	24,543	78.1	146	0.6	
Registered users as of 31 December 2010	26.5	8,830	21.9	41	0.5	
ECONOMIC AND LABOUR RIGHTS						
Subsidised contracts for female victims of gender-based viole	ence. 2003 - Dec	ember 2010				
		2,764		54	20	
Subsidised contracts for substituting female victims of gende	r-based violeno	e_ 2005 - Decem	ber 2010	7	14	
Female victims of violence claiming the labour-market insertion	benefit (RAI)			, i		
2006		10,924		173	1.6	
2009		13,291		222 251	1.7 1.5	
2009		22,010		382	17	
2000		25,512		481	1.9	
Aid for change of address January 2005 to December 2010		7,864		226	2.9	
Financial aid granted, Art. 27 Comprehensive Law, 2006 to 31 De	cember 2010					
Requests granted		1,044		52	5.0	
TEMPORARY RESIDENCE AND WORK PERMITS GRAN	TED TO FORE	IGN VICTIMS	OF GEND	ER-BASED VIO	LENCE	
March 2005 to December 2010	100.0	2,301	100.0	76	3-3	
1 January 2010 to 31 December 2010	35.8	823	30.3	23	2.8	
FATAL VICTIMS OF GENDER-BASED VIOLENCE						
1 January 2003 to 31 December 2010	100.0	545	100.0	14	2.6	
1 January 2010 to 31 December 2010	13.4	73	14.3	2	27	

X 10		7	OTAL	A	turias	Asturias %
•	ASTURIAS	Vertical %	Number	Vertical N	Number	ofTOTAL
POPULATION	- 1 January 2010					
Total population		100.0	47,021,031	100.0	1,084,341	2.3
Women aged 15 a	and over	434	20,425,182	46.9	508,761	2.5
COMPLAINTS OF GENDER-BASED VIOLENCE - January 2007 to December 2010						
	2007		126,293		1,926	1.5
	2008		142,125		2,387	1.7
	2009 2010		135,540		2,373	1.8 1.6
			134,105		2,147	2.0
	ACTIVE POLICE ASSISTANCE 31 December	2010				
	women with active police assistance we police protection	33.3	95.597 31,850	35.0	1,742	1.8
		000				
31 December 2	ERVING SENTENCES IN PENITENTIARY CEN 010	TRES FO	K GENDER-BA	SED VIOL	ENCE OFFENS	Lo
		100.0	5,030	100.0	122	2.6
ELECTRONIC	MONITORING DEVICES FOR GENDER-B	ASED VIO	LENCE			
Number of activ	e devices as of 31 December 2010					10
ADVICE SERV	R-BASED VIOLENCE CALLS DEALT WITH VICE,	BYTELE	-ASSISTANCI	E AND LE	GAL	
3 September :	2007 to 31 December 2010					
Total number of		100.0	226,904	100.0	4,485	20
	Made by user Made by friend/family members	75-9 21-4	172,208 48,533	76.7 20.9	3,442 938	2.0 1.9
	Made by other persons	27	6,163	2.3	105	1.7
	ERS (Tele-assistance and protection service					
31 December	2010					
Registered since: Unregistered	2005	73-5	33,373 24,543	75.1	1,586 1,191	4.8 4.9
	s as of 31 December 2010	26.5	8,830	24.9	395	45
ECONOMIC AN	ND LABOUR RIGHTS					
	racts for female victims of gender-based violence.	2003 - Dec	ember 2010			
	•		2,764		57	2.1
Subsidised cont	racts for substituting female victims of gender-ba-	sed violence		ber 2010		
Female victims o	(violence claiming the labour-market insertion benef	it (RAI)	490		15	3.1
	2006		10,924		266	2.4
	2007		13,291		305	23
	2000		22,010		364 449	20
	2010		25,512		484	1.9
Aid for change of	address January 2005 to December 2010					
Financial aid gra	nted, Art. 27 Comprehensive Law, 2006 to 31 Decemb	XEF 2010	7,864		157	20
	Requests granted		1,044		30	29
TEMPORARY	RESIDENCE AND WORK PERMITS GRANTEI	TO FORE	IGN VICTIMS	OF GEND	ER-BASED VIO	LENCE
March 2005 to 1	December 2010	100.0	2,301	100.0	37	16
	to 31 December 2010	35.8	823	37-8	14	1.7
FATAL VICTIM	IS OF GENDER-BASED VIOLENCE					
	to 31 December 2010	100.0	545	100.0	14	2.6
	to 31 December 2010	13.4	73	35-7	5	6.8



1	BALEARIC ISLANDS	Т	OTAL	Ba	learies	Balearies %
X E	BALEARIC ISLANDS	Vertical X	Number	Vertical N	Number	of TOTAL
POPULATION - 1 Jan	1uary 2010					
Total population		100.0	47,021,031	100.0	1,106,049	24
Women aged 15 and over		43-4	20,425,182	424	469,504	23
COMPLAINTS OF GE	NDER-BASED VIOLENCE - January	2007 to	December 20:	10		
2007			126,293		3,910	3.1
2008			142,125		4,690	33
2009			135,540		4,453	33
2010			134,105		4,231	3.2
WOMEN WITH ACTIV	E POLICE ASSISTANCE 31 December	2010				
Total number of women wi		100.0	95.597	100.0	4,639	49
Women with active police p		33-3	31,850	32.7	1,519	4.8
	SENTENCES IN PENITENTIARY CEN	TRES FO	R GENDER-BA	SED VIOL	ENCE OFFENS	ES
31 December 2010						
		100.0	5,030	100.0	139	3.0
ELECTRONIC MONIT	TORING DEVICES FOR GENDER-B	ASED VIO	DLENCE			
Number of active devices	s as of 31 December 2010					15
	D VIOLENCE CALLS DEALT WITH	BYTELE	-ASSISTANCI	E AND LE	GAL	
ADVICE SERVICE,	or Desember core					
3 September 2007 to	31 December 2010					
Total number of calls Made by us	er .	100.0 75.9	226,904 172,208	76,4	3,992	23 23
	end/family members	21,4	48,533	20,6	1,079	2.2
Made by ot	per betsom	2,7	6,163	3,0	156	2.5
	ele-assistance and protection service	e for victi	ms of gender-	based vio	lence) -	
31 December 2010 Registered since 2005		100.0	33,373	100.0	616	1.8
Unregistered		73-5	24,543	74.8	461	1.9
Registered users as of 31	December 2010	26.5	8,830	25-2	155	1.8
ECONOMIC AND LABO	OUR RIGHTS					
Subsidised contracts for f	female victims of gender-based violence.	2003 - Dec	ember 2010			
	_		2,764		23	0.8
Subsidised contracts for s	substituting female victims of gender-bas	sed violence		ber 2010		
Female victims of violence	claiming the labour-market insertion benef	t (RAD	490		12	24
2006	the same and the s	ii (iidii)	10,924	l	137	1.3
2007			13,291		209	1.6
2008			16,883		292 369	1.7 1.7
2010			25,512		511	20
Aid for change of address J	fanuary 2005 to December 2010					
Financial aid granted, Art	27 Comprehensive Law, 2006 to 31 Decemb	WF 2010	7,864		180	23
Requests gr			1,044		0	0.0
TEMPORARY RESIDEN	NCE AND WORK PERMITS GRANTEE	TO FORE	IGN VICTIMS	OF GEND	ER-BASED VIO	LENCE
March 2005 to December	2010	100.0	2,301	100.0	57	2.5
1 January 2010 to 31 Dec		35.8	823	40.4	23	2.8
FATAL VICTIMS OF GE	ENDER-BASED VIOLENCE					
1 January 2003 to 31 Dec		100.0	545	100.0	18	33
1 January 2010 to 31 Dec		13-4	73	11.1	2	27



CANADA IST ANDS	т	OTAL	Ca	naries	Canaries %	
CANARY ISLANDS	Vertical %	Number	Vertical %	Number	of TOTAL	
POPULATION - 1 January 2010						
Total population	100.0	47,021,031	100.0	2,118,519	45	
Women aged 15 and over	43-4	20,425,182	429	907,798	44	
COMPLAINTS OF GENDER-BASED VIOLENCE - January 2007 to December 2010						
2007		126,293		8,894	7.0	
2008		142,125		9,087	64	
2009		135,540		8,982	6.6	
2010		134,105		8,326	6.2	
WOMEN WITH ACTIVE POLICE ASSISTANCE 31 December	2010					
Total number of women with active police assistance	100.0	95.597	100.0	6,865	7.2	
Women with active police protection	33-3	31,850	39.7	2,724	8.6	
PRISONERS SERVING SENTENCES IN PENITENTIARY CEN 31 December 2010	TRES FO	R GENDER-BA	SED VIOL	ENCE OFFENS	ES	
	100.0	5,030	100.0	332	7.1	
ELECTRONIC MONITORING DEVICES FOR GENDER-B	ASED VIO	LENCE				
Number of active devices as of 31 December 2010					14	
016 - GENDER-BASED VIOLENCE CALLS DEALT WITH	BYTELE	-ASSISTANCI	E AND LE	GAL		
ADVICE SERVICE,						
3 September 2007 to 31 December 2010 Total number of calls	100.0	006 004	100.0	***	6.2	
Made by user	75-9	226,904 172,208	76.1	13,973	6.2	
Made by friend/family members	21.4	48,533	216	3,021	6.2	
Made by other persons	27	6,163	23	323	53	
ATENPRO USERS (Tele-assistance and protection service	e for victi	ms of gender-	based vio	lence) -		
31 December 2010 Registered since 2005	100.0	33,373	100.0	2,661	8.0	
Unregistered	73-5	24,543	81.2	2,160	8.8	
Registered users as of 31 December 2010	26.5	8,830	18.8	501	5-7	
ECONOMIC AND LABOUR RIGHTS						
Subsidised contracts for female victims of gender-based violence.	2003 - Dec	ember 2010				
		2,764		87	3.1	
Subsidised contracts for substituting female victims of gender-base	sed violence	The state of the s	ber 2010	(33)		
Female victims of violence claiming the labour-market insertion benef	RAD	490		17	35	
2006	ii (ioti)	10,924	I	760	7.0	
2007		13,291		998	7.5	
2008		16,883		1,325	7.8	
2009		22,010 25,512		1,731	7.9 7.0	
Aid for change of address January 2005 to December 2010		40,014		5/9/	7.0	
		7,864		774	9.8	
Financial aid granted, Art. 27 Comprehensive Law, 2006 to 31 Decemb Requests granted	MF 2010	1,044	- 1	57	5-5	
TEMPORARY RESIDENCE AND WORK PERMITS GRANTED	TO FORE		OF GENDE			
March accests December acces				***		
March 2005 to December 2010 1 January 2010 to 31 December 2010	35.8	2,301 823	100.0 32.0	103 33	45 40	
	0,00		g.re		7.0	
FATAL VICTIMS OF GENDER-BASED VIOLENCE						
1 January 2003 to 31 December 2010	100.0	545	100.0	41	7-5	
1 January 2010 to 31 December 2010	13-4	73	17.1	7	9.6	



POPULATION - 1 January 2010   Total population		G.17T-17T-1	1	OTAL	Car	ntabria	Cantabria %
Total population	*	CANTABRIA	Vertical N	Number	Vertical N	Number	
Total population	POPULATION	N - 1 January 2010					
COMPLAINTS OF GENDER-BASED VIOLENCE - January 2007 to December 2010   126,293   1,122   0.9   2008   142,125   1,214   0.9   2009   35,540   1,172   0.9   2010   334,105   1,231   0.9   2010   334,105   1,231   0.9   2010   334,105   1,231   0.9   2010   334,105   1,231   0.9   2010   2010   334,105   1,231   0.9   2010		•	100.0	47,021,031	100.0	592,250	1.3
2007   126,293   1,122   0.9   2008   142,125   1,214   0.9   2010   2010   33,540   1,172   0.9   2010   334,05   1,231   0.9   2010   334,05   1,231   0.9   2010   334,05   1,231   0.9   2010   334,05   1,231   0.9   2010   234,05   1,231   0.9   2010   234,05   1,231   0.9   2010   234,05   2,231   2,09   2010   232   2,09   2010   2,251   2,231   2,09   2,251   2,231   2,09   2,251   2,231   2,09   2,251   2,231   2,09   2,251   2,231   2,09   2,251	Women aged 15	and over	43-4	20,425,182	44-7	264,967	1.3
2008	COMPLAINT	S OF GENDER-BASED VIOLENCE - Januar	y 2007 to	December 20:	10		
135,540   1,172   0.9   2010   234,205   1,231   0.9   234,205   1,231   0.9   234,205   1,231   0.9   234,205   1,231   0.9   234,205   1,231   0.9   234,205   1,231   0.9   234,205   1,231   0.9   234,205   234,2		2007		126,293		1,122	0.9
### WOMEN WITH ACTIVE POLICE ASSISTANCE 31 December 2010  Total number of women with active police assistance   100.0   95.597   100.0   780   0.8   WOMEN WITH ACTIVE POLICE ASSISTANCE 31 December 2010   33.3   31.850   38.1   297   0.9   PRISONERS SERVING SENTENCES IN PENITENTIARY CENTRES FOR GENDER-BASED VIOLENCE OFFENSES 31 December 2010   100.0   5.030   100.0   63   1.4    ELECTRONIC MONITORING DEVICES FOR GENDER-BASED VIOLENCE   11   100.0   100.0   100.0   63   1.4    ELECTRONIC MONITORING DEVICES FOR GENDER-BASED VIOLENCE   11   11   11   11   11   11   11		2008		142,125		1,214	0.9
WOMEN WITH ACTIVE POLICE ASSISTANCE 31 December 2010   Total number of women with active police assistance   100.0   95.597   100.0   780   0.8     Women with active police protection   33.3   31.850   38.1   297   0.9     PRISONERS SERVING SENTENCES IN PENITENTIARY CENTRES FOR GENDER-BASED VIOLENCE OFFENSES 31 December 2010   100.0   5.030   100.0   63   14     ELECTRONIC MONITORING DEVICES FOR GENDER-BASED VIOLENCE   11     CHOP	11						
Total number of women with active police assistance   100.0   95,597   100.0   780   0.8		2010		134,105		1,231	0.9
PRISONNERS SERVING SENTENCES IN PENITENTIARY CENTRES FOR GENDER-BASED VIOLENCE OFFENSES 31 December 2010   100.0   5,030   100.0   63   1.4	WOMEN WITH	H ACTIVE POLICE ASSISTANCE 31 December	2010				
PRISONERS SERVING SENTENCES IN PENITENTIARY CENTRES FOR GENDER-BASED VIOLENCE OFFENSES 31 December 2010			100.0				
100.0   5.030   100.0   63   14	Women with act	ive police protection	33-3	31,850	38.1	297	0.9
ELECTRONIC MONITORING DEVICES FOR GENDER-BASED VIOLENCE   Number of active devices as of 31 December 2010   11			TRES FO	R GENDER-BA	SED VIOL	ENCE OFFENS	SES
ELECTRONIC MONITORING DEVICES FOR GENDER-BASED VIOLENCE   Number of active devices as of 31 December 2030   11	31 December 2	2010	100.0	5030	100.0	62	1.4
Number of active devices as of 31 December 2010   11   11   11   11   11   11   11					10.000	40	4
016 — GENDER-BASED VIOLENCE CALLS DEALT WITH BY TELE-ASSISTANCE AND LEGAL ADVICE SERVICE, 3 September 2007 to 31 December 2010  Total number of calls			ASED VIO	DLENCE			
ADVICE SERVICE, 3 September 2007 to 31 December 2010  Total number of calls  Make by user  75-9 172,208 78.0 2,160 1.3  Make by friend/family members 214 48,533 19.5 540 1.1  Make by friend/family members 227 6,163 2.5 69 1.1  ATENPRO USERS (Tele-assistance and protection service for victims of gender-based violence)  31 December 2010  Registered since 2005  Registered since 2005  100.0 33,373 100.0 690 2.1  Registered users as of 31 December 2010  ECONOMIC AND LABOUR RIGHTS  Subsidised contracts for female victims of gender-based violence. 2003 - December 2010  ECONOMIC STATE of the substituting female victims of gender-based violence. 2003 - December 2010  ECONOMIC STATE of the substituting female victims of gender-based violence. 2005 - December 2010  ECONOMIC STATE of the substituting female victims of gender-based violence. 2005 - December 2010  ECONOMIC STATE of the substituting female victims of gender-based violence. 2005 - December 2010  ECONOMIC STATE of the substituting female victims of gender-based violence. 2005 - December 2010  2.764 17 0.6  Subsidised contracts for substituting female victims of gender-based violence. 2005 - December 2010  2.764 17 0.6  Subsidised contracts for substituting female victims of gender-based violence. 2005 - December 2010  10,924 106 1.0  2006 10,924 106 1.0  2007 13,3291 136 1.0  2009 22,010 232 1.1  2009 22,010 232 1.1  Add for change of address January 2005 to December 2010  Requested granted. Art. 27 Comprehensive Law, 2006 to 31 December 2010  Requested granted. Art. 27 Comprehensive Law, 2006 to 31 December 2010  Requested granted. Art. 27 Comprehensive Law, 2006 to 31 December 2010  3.58 823 37.9 11 1.3  FATAL VICTIMS OF GENDER-BASED VIOLENCE  1 January 2003 to 31 December 2010  100.0 545 100.0 5 0.9	Number of acti	ve devices as of 31 December 2010					11
Total number of calls   100.0   226,904   100.0   2,769   1.2	ADVICE SER	VICE,	BYTELE	-ASSISTANCI	E AND LE	GAL	
Made by user	_				1		
Made by friend/family members   21.4   48.533   39.5   540   1.1	Total number of		100000000000000000000000000000000000000				
ATENPRO USERS (Tele-assistance and protection service for victims of gender-based violence) - 31 December 2010  Registered since 2005  Registered since 2006  Registered since 2006  Registered users as of 31 December 2010  ECONOMIC AND LABOUR RIGHTS  Subsidised contracts for female victims of gender-based violence. 2003 - December 2010  ECONOMIC and Labour Rights  Subsidised contracts for female victims of gender-based violence. 2003 - December 2010  2,764  17  0.6  Subsidised contracts for substituting female victims of gender-based violence. 2005 - December 2010  2,764  17  0.6  Subsidised contracts for substituting female victims of gender-based violence. 2005 - December 2010  2,764  10,924		Made by friend/family members					
100.0   33.373   100.0   690   2.1		Made by other persons	27	6,163	25	69	1.1
100.0   33,373   100.0   690   2.1			e for victi	ims of gender-	based vio	lence) -	
Unregistered Registered users as of 31 December 2010 26.5 8.830 24.5 169 1.9  ECONOMIC AND LABOUR RIGHTS  Subsidised contracts for female victims of gender-based violence. 2003 - December 2010 2.764 17 0.6  Subsidised contracts for substituting female victims of gender-based violence. 2005 - December 2010 490 11 2.2  Female victims of violence claiming the labour-market insertion benefit (RAI)  2006 10,924 106 1.0  2007 13,291 136 1.0  2008 16,883 185 1.1  2009 22,010 232 1.1  2009 22,010 232 1.1  Add for change of address January 2005 to December 2010  Requests granted 7,864 89 1.1  Financial aid granted, Art. 27 Comprehensive Law, 2006 to 31 December 2010  Requests granted 1,044 28 2.7  TEMPORARY RESIDENCE AND WORK PERMITS GRANTED TO FOREIGN VICTIMS OF GENDER-BASED VIOLENCE  March 2005 to December 2010 100.0 2,301 100.0 29 1.3  1 January 2010 to 31 December 2010 100.0 545 100.0 5 0.9			100.0	33,373	100.0	690	2.1
ECONOMIC AND LABOUR RIGHTS   Subsidised contracts for female victims of gender-based violence. 2003 - December 2010   2,764   17   0.6							
Subsidised contracts for female victims of gender-based violence. 2003 - December 2010  2,764  17  0.6  Subsidised contracts for substituting female victims of gender-based violence. 2005 - December 2010  490  11  2.2  Female victims of violence claiming the labour-market insertion benefit (RAI)  2006  10,924  106  10,924  106  1.0  2007  13,291  136  1.0  2008  16,883  185  1.1  2009  2010  232  1.1  2010  232  1.1  Aid for change of address January 2005 to December 2010  Requests granted. Art. 27 Comprehensive Law, 2006 to 31 December 2010  Requests granted. Permits Granted to Foreign Victims Of Gender-Based Violence  March 2005 to December 2010  1,044  28  2.7  TEMPORARY RESIDENCE AND WORK PERMITS GRANTED TO FOREIGN VICTIMS OF GENDER-BASED VIOLENCE  March 2005 to December 2010  1,00.0  2,301  1,00.0  29  1,3  1,3  1,3  1,3  FATAL VICTIMS OF GENDER-BASED VIOLENCE  1 January 2003 to 31 December 2010  1,00.0  5,45  1,00.0  5,09	Registered user	s as of 31 December 2010	26.5	8,830	24.5	169	19
2,764	ECONOMIC A	ND LABOUR RIGHTS					
Subsidised contracts for substituting female victims of gender-based violence. 2005 - December 2010  490 11 2.2  Female victims of violence claiming the labour-market insertion benefit (RAI)  2006 10,924 106 1.0  2007 13,291 136 1.0  2008 16,883 185 1.1  2009 22,010 232 1.1  2009 22,010 232 1.1  Aid for change of address January 2005 to December 2010  Financial aid granted, Art. 27 Comprehensive Law, 2006 to 31 December 2010  Requests granted  1,044 28 2.7  TEMPORARY RESIDENCE AND WORK PERMITS GRANTED TO FOREIGN VICTIMS OF GENDER-BASED VIOLENCE  March 2005 to December 2010 100.0 2,301 100.0 29 1.3  1 January 2010 to 31 December 2010 35.8 823 37.9 11 1.3  FATAL VICTIMS OF GENDER-BASED VIOLENCE  1 January 2003 to 31 December 2010 100.0 545 100.0 5 0.9	Subsidised cont	tracts for female victims of gender-based violence.	2003 - Dec				
Ago	Subsidieed cont	tracts for substituting female victims of gender, by	red violence		bergono	17	0.6
10,924   106   1.0	Substance Com	tracts for accounting remain victims of general on	KAS VIOLENCE		1	11	2.2
13,291   136   1.0	Female victims of		it (RAI)				
2008							
2010 2010 2010 2010 2010 2010 2010 2010		2008					1.1
Aid for change of address January 2005 to December 2010  7,864  89  1.1  Financial aid granted, Art. 27 Comprehensive Lew, 2006 to 31 December 2010  Required granted  1,044  28  2.7  TEMPORARY RESIDENCE AND WORK PERMITS GRANTED TO FOREIGN VICTIMS OF GENDER-BASED VIOLENCE  March 2005 to December 2010  100.0  2,301  100.0  29  1.3  1January 2010 to 31 December 2010  35.8  823  37.9  11  1.3  FATAL VICTIMS OF GENDER-BASED VIOLENCE  1 January 2003 to 31 December 2010  100.0  545  100.0  5  0.9				The second second			
Financial aid granted, Art. 27 Comprehensive Law, 2006 to 31 December 2010   1,044   28   2.7	Aid for change o			25,512	L	208	1.1
1,044   28   2.7				7,864		89	11
March 2005 to December 2010 100.0 2,301 100.0 29 1.3 1 January 2010 to 31 December 2010 35.8 823 37.9 11 1.3 1 1 1 1 1 1 1 1 1 1 1 1 1 1 1 1	Financial aid gra		XEF 2010	1,044		28	2.7
March 2005 to December 2010 100.0 2,301 100.0 29 1.3 1 January 2010 to 31 December 2010 35.8 823 37.9 11 1.3 1 1 1 1 1 1 1 1 1 1 1 1 1 1 1 1	TEMPORARY		TO FORE		OF GEND	ER-BASED VIO	
1 January 2010 to 31 December 2010 35.8 823 37.9 11 1.3  FATAL VICTIMS OF GENDER-BASED VIOLENCE 1 January 2003 to 31 December 2010 100.0 545 100.0 5 0.9						1	
FATAL VICTIMS OF GENDER-BASED VIOLENCE 1 January 2003 to 31 December 2010 100.0 545 100.0 5 0.9					******		
1 January 2003 to 31 December 2010 100.0 545 100.0 5 0.9			334	(/4)	317		*-3
							,
134 73 0.0 0 0.0				~ ~ ~			
	Totalion'y 2010	w 3e processors appro	13-4	73	0.0	U	0.0



ado	1	OTAL	Castilla	La Mancha	Castilla -			
CASTILIA - IA MANCHA	Vertical %	Number	Vertical %	Number	La Mancha % of TOTAL			
DODITATION Incurrence	POPULATION - 1 January 2010							
•								
Total population Women aged 15 and over	43.4	47,021,031 20,425,182	100.0	2,098,373 882,993	4.5 4.3			
				004,933	752			
COMPLAINTS OF GENDER-BASED VIOLENCE - Januar	y 2007 to	December 20	10		.			
2007		126,293		3,885	3.1			
2008		142,125		5,193	3-7			
2009		135,540		5,370	4.0			
2010		134,105		5,665	42			
WOMEN WITH ACTIVE POLICE ASSISTANCE 31 December	2010							
Total number of women with active police assistance	100.0	95.597	100.0	4300	45			
Women with active police protection	33-3	31,850	17.1	734	23			
PRISONERS SERVING SENTENCES IN PENITENTIARY CE	NTRES FO	R GENDER-BA	SED VIOL	ENCE OFFENS	ES			
31 December 2010								
	100.0	5,030	100.0	227	49			
ELECTRONIC MONITORING DEVICES FOR GENDER-I	BASED VIO	DLENCE						
Number of active devices as of 31 December 2010					21			
016 - GENDER-BASED VIOLENCE CALLS DEALT WITH	H BY TELE	-ASSISTANCI	E AND LE	GAL				
ADVICE SERVICE,								
3 September 2007 to 31 December 2010								
Total number of calls  Made by user	100.0 75-9	226,904 172,208	100.0 75-9	8,189 6,213	3.6 3.6			
Made by friend/family members	21.4	48,533	20.6	1,685	3.5			
Made by other persons	2.7	6,163	3.6	291	4-7			
ATENPRO USERS (Tele-assistance and protection servi	ce for victi	ms of gender-	based vio	lence) -				
31 December 2010								
Registered since 2005 Unregistered	73-5	33,373 24,543	100.0 73.6	1,425	43 43			
Registered users as of 31 December 2010	26.5	8,830	26.4	376	43			
ECONOMIC AND LABOUR RIGHTS								
Subsidised contracts for female victims of gender-based violence	. 2003 - Dec	2,764	ı	73	26			
Subsidised contracts for substituting female victims of gender-ba	sed violence		har 0010	/3	20			
		in mood metering	Det 2010					
		490	Dei 2010	4	0.8			
Female victims of violence claiming the labour-market insertion bene	fit (RAI)	490	1	4				
Female victims of violence claiming the labour-market insertion bene 2006 2007	fit (RAI)	490 10,924	2010	398	3.6			
2006	fit (RAI)	490	2010	998 515 695				
2006 2009 2008 2009	fit (RAI)	10,924 13,291 16,883 22,010	2010	515 695 954	3.6 3.9 4.1 4.3			
2006 2007 2008 2009 2010	fit (RAI)	10,924 13,291 16,883	2010	515 695	3.6 3.9 4.1			
2006 2009 2008 2009	fit (RAI)	490 10,924 13,291 16,883 22,010 25,512	2010	515 695 954	3.6 3.9 4.1 4.3			
2006 2007 2008 2009 2000 Aid for change of address January 2005 to December 2010 Financial aid granted, Art. 27 Comprehensive Law, 2006 to 31 Decem		490 10,924 13,291 16,883 22,010 25,512 7,864	2010	515 695 954 1,172 378	3.6 3.9 4.1 4.3 4.6			
2006 2007 2008 2009 2010 Aid for change of address January 2005 to December 2010		490 10,924 13,291 16,883 22,010 25,512	2010	515 695 954 1,172	3.6 3.9 4.1 4.3 4.6			
2006 2007 2008 2009 2000 Aid for change of address January 2005 to December 2010 Financial aid granted, Art. 27 Comprehensive Law, 2006 to 31 Decem	iber 2010	490 10,924 13,291 16,883 22,010 25,512 7,864		515 695 954 1,172 378	3.6 3.9 4.1 4.3 4.6 4.8			
2006 2007 2008 2009 2000 Ald for change of address January 2005 to December 2010 Pinancial aid granted, Art. 27 Comprehensive Law, 2006 to 31 Decem Requests granted	iber 2010	490  10,924 13,291 16,883 22,010 25,512 7,864 1,044  IGN VICTIMS		515 695 954 1,172 378 51 ER-BASED VIO	3.6 3.9 4.1 4.3 4.6 4.8			
2006 2007 2008 2009 2000 Aid for change of address January 2005 to December 2010 Pinancial aid granted, Art. 27 Comprehensive Law, 2006 to 31 Decem Requests granted TEMPORARY RESIDENCE AND WORK PERMITS GRANTE:	ber 2010	490 10,924 13,291 16,883 22,010 25,512 7,864	OF GENDI	515 695 954 1,172 378	3.6 3.9 4.1 4.3 4.6 4.8 4.9			
2006 2007 2008 2009 2010  Aid for change of address January 2005 to December 2010  Pinancial aid granted, Art. 27 Comprehensive Law, 2006 to 31 Decem Requests granted  TEMPORARY RESIDENCE AND WORK PERMITS GRANTE  March 2005 to December 2010	D TO FORE	490  10,924 13,291 16,883 22,010 25,512 7,864 1,044 UGN VICTIMS 2,301	OF GENDI	515 695 954 1,172 378 51 ER-BASED VIO	3.6 3.9 4.1 4.3 4.6 4.8 4.9 DLENCE			
2006 2007 2008 2009 2010 Aid for change of address January 2005 to December 2010 Financial aid granted, Art. 27 Comprehensive Law, 2006 to 31 Decem Requests granted TEMPORARY RESIDENCE AND WORK PERMITS GRANTE: March 2005 to December 2010 1 January 2010 to 31 December 2010	D TO FORE	490  10,924 13,291 16,883 22,010 25,512 7,864 1,044 UGN VICTIMS 2,301	OF GENDI	515 695 954 1,172 378 51 ER-BASED VIO	3.6 3.9 4.1 4.3 4.6 4.8 4.9 DLENCE			

* *	CACTULA AND LEON	7	TOTAL Castilla		lla and Leon	Castilla and Leon %
* 3	CASTILLA AND LEON	Vertical N	Number	Vertical X	Number	ofTOTAL
POPULATION - 1	January 2010					
Total population		100.0	47,021,031	100.0	2,559,515	54
Women aged 15 and o	wer	43-4	20,425,182	44.6	1,142,661	5.6
COMPLAINTS OF	GENDER-BASED VIOLENCE - Januar	y 2007 to	December 20:	10		
2007	,		126,293		5,265	42
2008	3		142,125		5.459	3.8
2009			135,540		5,090	3.8
2010	1		134,105		4.427	33
WOMEN WITH AC	TIVE POLICE ASSISTANCE 31 December	2010				
	en with active police assistance	100.0	95.597	100.0	4,429	4-7
Women with active po	olice protection	33-3	31,850	21.7	963	3.1
PRISONERS SERV	ING SENTENCES IN PENITENTIARY CEN	TRES FO	R GENDER-BA	SED VIOL	ENCE OFFENS	ES
31 December 2010	'	100.0	5.030	100.0	191	4.1
				100.0	.91	4.
	ONITORING DEVICES FOR GENDER-B	ASED VIO	DLENCE			
Number of active de	vices as of 31 December 2010					18
016 - GENDER-B	ASED VIOLENCE CALLS DEALT WITH	BYTELE	-ASSISTANCI	E AND LE	GAL	
ADVICE SERVICE	Ε,		120020 21210			
	7 to 31 December 2010					
Total number of calls	by user	100.0 75-9	226,904 172,208	76.1	10,602 8,063	4-7 4-7
	by friend/family members	21.4	48,533	21.7	2,297	47
Made	by other persons	27	6,163	2.3	242	3.9
ATENPRO USERS	(Tele-assistance and protection service	e for victi	ms of gender-	based vic	lence) -	
31 December 2016 Registered since 2005		100.0	33,373	100.0	949	28
Unregistered		73-5	24,543	74-7	709	29
Registered users as of	31 December 2010	26.5	8,830	25.3	240	2.7
ECONOMIC AND L	ABOUR RIGHTS					
Subsidised contracts	for female victims of gender-based violence.	2003 - Dec	ember 2010			
			2,764		595	21.5
Subsidised contracts	for substituting female victims of gender-ba	sed violeno	e. 2005 - Decem 490	ber 2010	22	45
Female victims of viol	ence claiming the labour-market insertion benef	ît (RAI)	430			40
2006			10,924		494	4-5
2007			13,291		593 769	4-5 4-6
2009			22,010		957	43
2010			25,512		1,049	41
Aug for change of addi	ress January 2005 to December 2010		7,864		564	7.2
	Art. 27 Comprehensive Law, 2006 to 31 Decemb	NF 2010				
Requ	ests granted		1,044		38	3.6
TEMPORARY RES	IDENCE AND WORK PERMITS GRANTEI	TO FORE	IGN VICTIMS	OF GEND	ER-BASED VIO	LENCE
March 2005 to Dece	mber 2010	100.0	2,301	100.0	75	3.3
1 January 2010 to 31		35-8	823	37-3	28	34
FATAL VICTIMS O	F GENDER-BASED VIOLENCE					
1 January 2003 to 31		100.0	545	100.0	27	5.0
1 January 2010 to 31		13.4	73	14.8	4	5.5

	1	OTAL	Ca	talonia	Catalonia %
CATALONIA	Vertical N	Number	Vertical N	Number	of TOTAL
POPULATION - 1 January 2010					
Total population	100.0	47,021,031	100.0	7,512,381	16.0
Women aged 15 and over	43-4	20,425,182	43.0	3,232,001	15.8
COMPLAINTS OF GENDER-BASED VIOLENCE - January	y 2007 to	December 20	10		
2007		126,293		18,424	14.6
2008		142,125		20,365	143
2009		135,540		18,218	13-4
2010		134,105		18,866	14.1
WOMEN WITH ACTIVE POLICE ASSISTANCE 31 December	2010				
Total number of women with active police assistance	100.0	95.597	100.0	681	0.7
Women with active police protection	33-3	31,850	14.8	101	0.3
PRISONERS SERVING SENTENCES IN PENITENTIARY CEN	NTRES FO	R GENDER-BA	SED VIOL	ENCE OFFENS	ES
31 December 2010	100.0	5,030	100.0	56	1.2
			1000	30	1.2
ELECTRONIC MONITORING DEVICES FOR GENDER-B	ASED VIO	DLENCE			
Number of active devices as of 31 December 2010					19
016 - GENDER-BASED VIOLENCE CALLS DEALT WITH	BYTELE	-ASSISTANCI	E AND LE	GAL	
ADVICE SERVICE,					
3 September 2007 to 31 December 2010					
Total number of calls  Made by user	100.0 75-9	226,904 172,208	100.0 77.0	29,805 22,954	13.2
Made by friend/family members	21.4	48,533	20.5	6,115	12.6
Made by other persons	27	6,163	2.5	736	12.0
ATENPRO USERS (Tele-assistance and protection services) 31 December 2010	e for victi	ims of gender-	based vio	lence) -	
Registered since 2005	100.0	33,373	100.0	4,308	12.9
Unregistered.	73-5	24,543	64.8	2,790	11.4
Registered users as of 31 December 2010	26.5	8,830	35-2	1,518	17.2
ECONOMIC AND LABOUR RIGHTS					
Subsidised contracts for female victims of gender-based violence.	2003 - Dec				
Subsidised contracts for substituting female victims of gender-ba		2,764	h	209	7.6
Substituting remain victims of gender-tan	seu viotenci	490	DEF 2010	126	25-7
Female victims of violence claiming the labour-market insertion benef	fit (RAI)				
2006		13,291		961	7-4 7-2
2008		16,883		1,322	7.8
2009		22,010		1,823	8.3
2010 Aid for change of address January 2005 to December 2010		25,512	<u> </u>	2,262	8.9
		7,864		485	6.2
Financial aid granted, Art. 27 Comprehensive Law, 2006 to 31 Decemb Requests granted	Der 2010	1,044	1	91	8.7
TEMPORARY RESIDENCE AND WORK PERMITS GRANTEI	TO FOR		OFGENE		DLENCE
	·	. VICTIMS	OF GEND	- BASED VIC	LENCE
March 2005 to December 2010	100.0	2,301	100.0	314	13.6
1 January 2010 to 31 December 2010	35-8	823	26.8	84	10.2
FATAL VICTIMS OF GENDER-BASED VIOLENCE					
1 January 2003 to 31 December 2010	100.0	545	100.0	85	15.6
1 January 2010 to 31 December 2010	13.4	73	14.1	12	164



CON OF WALKEN	TOTAL		Com. of Valencia		Com. of Valencia %				
COM. OF VALENCIA	Vertical N	Number	Vertical N	Number	ofTOTAL				
POPULATION - 1 January 2010									
Total population	100.0	47,021,031	100.0	5,111,706	10.9				
Women aged 15 and over	43-4	20,425,182	43.0	2,199,626	10.8				
COMPLAINTS OF GENDER-BASED VIOLENCE - January 2007 to December 2010									
2007		126,293		15,614	12.4				
2008		142,125		19,003	13-4				
2009		135,540		19,350	143 144				
		Odino		*95509	144				
WOMEN WITH ACTIVE POLICE ASSISTANCE 31 December									
Total number of women with active police assistance Women with active police protection	33.3	95.597 31,850	100.0 24.3	12,181 2,961	12.8 9.4				
	000		- 10						
PRISONERS SERVING SENTENCES IN PENITENTIARY CEN 31 December 2010	VI KES FO	R GENDER-BA	SED VIOL	ENCE OFFENS	20				
	100.0	5,030	100.0	615	13.2				
ELECTRONIC MONITORING DEVICES FOR GENDER-B	ASED VIO	DLENCE							
Number of active devices as of 31 December 2010					51				
<ul> <li>o16 – GENDER-BASED VIOLENCE CALLS DEALT WITH ADVICE SERVICE,</li> </ul>	BYTELE	-ASSISTANCI	E AND LE	GAL					
3 September 2007 to 31 December 2010									
Total number of calls	100.0	226,904	100.0	23,240	10.3				
Made by user Made by friend/family members	75-9 21-4	172,208 48,533	76.6	17,806 4,700	10.4 9.7				
Made by other persons	27	6,163	3.2	734	12.0				
ATENPRO USERS (Tele-assistance and protection service	e for victi	ims of gender-	based vio	lence) -	$\overline{}$				
31 December 2010									
Registered since 2005 Unregistered	73-5	33,373 24,543	77.1	7,660 5,993	23.0 24.1				
Registered users as of 31 December 2010	26.5	8,830	22.9	1,757	19.9				
ECONOMIC AND LABOUR RIGHTS									
Subsidised contracts for female victims of gender-based violence.	2003 - De	ember 2010							
		2,764		353	12.8				
Subsidised contracts for substituting female victims of gender-ba	sed violeno		ber 2010	45	9.2				
Female victims of violence claiming the labour-market insertion benef	fit (RAI)	490		45	y.z				
2006		10,924		1,430	13.1				
2007		13,291		2,281	13.1				
2000		22,010		3,340	13-5 15-2				
2010		25,512		4,175	164				
Aid for change of address January 2005 to December 2010		7,864		708	0.4				
Financial aid granted, Art. 27 Comprehensive Law, 2006 to 31 December	ber 2010	7,004		738	94				
Requests granted		1,044		200	19.2				
TEMPORARY RESIDENCE AND WORK PERMITS GRANTEI	TO FORE	IGN VICTIMS	OF GEND	ER-BASED VIO	LENCE				
March 2005 to December 2010	100.0	2,301	100.0	399	17.3				
1 January 2010 to 31 December 2010	35-8	823	40.1	160	194				
FATAL VICTIMS OF GENDER-BASED VIOLENCE									
1 January 2003 to 31 December 2010	100.0	545	100.0	67	12.3				
1 January 2010 to 31 December 2010	13.4	73	11.9	8	11.0				

	7	OTAL	Extr	emadura	Extremadura
EXTREMADURA	Vertical N	Number	Vertical N	Number	% of TOTAL
POPULATION - 1 January 2010					
Total population	100.0	47,021,031	100.0	1,107,220	2.4
Women aged 15 and over	434	20,425,182	43-3	479,552	23
COMPLAINTS OF GENDER-BASED VIOLENCE - January	y 2007 to	December 20	10		
2007		126,293		1,536	1.2
2008		142,125		1,632	1.1
2009		135,540		1,702	1.3
2010		134,105		1,778	1.3
WOMEN WITH ACTIVE POLICE ASSISTANCE 31 December	2010				
Total number of women with active police assistance	100.0	95.597	100.0	2,232	2.4
Women with active police protection	33-3	31,850	32.1	716	23
PRISONERS SERVING SENTENCES IN PENITENTIARY CEN	TRES FO	R GENDER-BA	SED VIOL	ENCE OFFENS	SES
31 December 2010	100.0	5000	100.0	100	
		5,030	100.0	127	27
ELECTRONIC MONITORING DEVICES FOR GENDER-B	ASED VIO	LENCE			
Number of active devices as of 31 December 2010					6
016 - GENDER-BASED VIOLENCE CALLS DEALT WITH	RVTELE	ASSISTANCE	RAND LE	GAT.	
ADVICE SERVICE,	DI ILLA	raciono iraito	LAND LE	and a	
3 September 2007 to 31 December 2010					
Total number of calls	100.0	226,904	100.0	4,786	21
Made by user Made by friend/family members	75-9 21-4	172,208 48,533	76.5 20.5	3,659 983	20
Made by other persons	27	6,163	3.0	144	23
ATENPRO USERS (Tele-assistance and protection service	e for victi	ms of gender-	based vio	lence) -	
31 December 2010 Registered since 2005	100.0	33,373	100.0	601	1.8
Unregistered	73-5	24,543	71.9	432	1.8
Registered users as of 31 December 2010	26.5	8,830	28.1	169	19
ECONOMIC AND LABOUR RIGHTS					
Subsidised contracts for female victims of gender-based violence.	2003 - Dec	ember 2010			
		2,764		22	0.8
Subsidised contracts for substituting female victims of gender-ba	sed violence	490 Lecem	ber 2010	3	0.6
Female victims of violence claiming the labour-market insertion benef	fit (RAI)	490		3	0.0
2006		10,924		370	3-4
2007		13,291		484 586	3.6
2000		22,010		664	3.5 3.0
2000		25,512		748	2.9
Aid for change of address January 2005 to December 2010		7,864		196	2.5
Financial aid granted, Art. 27 Comprehensive Law, 2006 to 31 Decemi	ber 2010	7,004		.90	-0
Requests granted		1,044		67	64
TEMPORARY RESIDENCE AND WORK PERMITS GRANTEI	TO FORE	IGN VICTIMS	OF GEND	ER-BASED VI	DLENCE
March 2005 to December 2010	100.0	2,301	100.0	45	20
1 January 2010 to 31 December 2010	35.8	823	28.9	13	1.6
FATAL VICTIMS OF GENDER-BASED VIOLENCE					
1 January 2003 to 31 December 2010	100.0		1 2000		
1 January 2010 to 31 December 2010	13.4	545 73	100.0	6	1.1

### PRINCIPLES SERVING SENTENCES IN PENTENTIARY CENTERS FOR GENDER-BASED VIOLENCE OFFENSES 3 December 2010    ELECTRONIC MONITORING DEVICES FOR GENDER-BASED VIOLENCE   100.0   2295,904   100.0   333   7.1	aurau	т	OTAL	G	alicia	Galicia %			
Total population	GALICIA	Vertical %	Number	Vertical %	Number				
WOMEN WITH ACTIVE POLICE ASSISTANCE 31 December 2010   126,933   5,181   41   2008   41,125   5,999   42   2009   83,549   6,608   45   2010	POPULATION - 1 January 2010								
COMPLAINTS OF GENDER-BASED VIOLENCE - January 2007 to December 2010   126,293   5,181   4.1   2008   442,125   5,959   4.2   2009   833,540   6,668   4.5   2010   834,105   5,270   3.9									
2007   126,993   5,181   41   2008   2009   335,540   6,068   45   2010   334,105   5,270   3.9   2010   334,105   5,270   3.9   2010   334,105   5,270   3.9   2010   334,105   5,270   3.9   2010	Women aged 15 and over	43-4	20,425,182	46.2	1,291,171	63			
2008   142,125   5,999   4.2	COMPLAINTS OF GENDER-BASED VIOLENCE - January 2007 to December 2010								
2009   135,540   6,068   4.5	2007		126,293		5,181	4.1			
WOMEN WITH ACTIVE POLICE ASSISTANCE 31 December 2010   Total number of women with active police assistance   100.0   95.597   100.0   4.782   5.0   WOMEN WITH ACTIVE POLICE ASSISTANCE 31 December 2010   33.3   31.850   31.7   1.516   4.8   PRISONERS SERVING SENTENCES IN PENITENTIARY CENTRES FOR GENDER-BASED VIOLENCE OFFENSES 31 December 2010   100.0   5.030   100.0   333   7.1    ELECTRONIC MONITORING DEVICES FOR GENDER-BASED VIOLENCE   16   100.0   333   7.1    ELECTRONIC MONITORING DEVICES FOR GENDER-BASED VIOLENCE   16   100.0   10.00   333   7.1    ELECTRONIC MONITORING DEVICES FOR GENDER-BASED VIOLENCE   16   100.0   10.00   10.170   16    Mache typical policy of the complex 2010   16   100.0   10.170   4.5   100.0   10.170   4.5   100.0   10.00   10.170   4.5   100.0   10.00   10	2008		142,125		5,959	4.2			
WOMEN WITH ACTIVE POLICE ASSISTANCE 31 December 2010									
Total number of women with active police assistance   100.0   95.597   100.0   4.782   5.0   Women with active police protection   33.3   31.850   31.7   1.516   4.8			434,103		3,2/0	3-9			
PRISONNERS SERVING SENTENCES IN PENITENTIARY CENTRES FOR GENDER-BASED VIOLENCE OFFENSES 31 December 2010   100.0   5.030   100.0   333   7.1									
PRISONERS SERVING SENTENCES IN PENITENTLARY CENTRES FOR GENDER-BASED VIOLENCE OFFENSES 31 December 2010									
Sal December 2010   100.0   5.030   100.0   333   7.1									
ELECTRONIC MONITORING DEVICES FOR GENDER-BASED VIOLENCE		ENTRES F	OK GENDER-B	ASED VIO	LENCE OFFE	NSES			
Number of active devices as of 31 December 2010   16		100.0	5,030	100.0	333	7.1			
October   Color   Co	ELECTRONIC MONITORING DEVICES FOR GENDER-	BASED V	IOLENCE						
ADVICE SERVICE, 3 September 2007 to 31 December 2010  Total number of calls  Made by user  Made by friend/family members  214 48,333 21.1 2,149 44  Made by other persons  2.7 6,163 2.2 224 3.7  ATENPRO USERS (Tele-assistance and protection service for victims of gender-based violence) - 31 December 2010  Registered since 2005 100.0 33,373 100.0 1,063 3.2  Unregistered  73.5 24,543 67.6 719 2.9  Registered users as of 31 December 2010 26.5 8,830 32.4 344 3.9  ECONOMIC AND LABOUR RIGHTS  Subsidised contracts for female victims of gender-based violence. 2003 - December 2010  ECONOMIC STATE (Female victims of gender-based violence. 2003 - December 2010  2.764 138 5.0  Subsidised contracts for substituting female victims of gender-based violence. 2005 - December 2010  2.764 138 5.0  Subsidised contracts for substituting female victims of gender-based violence. 2005 - December 2010  2.764 138 5.0  Subsidised contracts for substituting female victims of gender-based violence. 2005 - December 2010  2.764 138 5.0  Subsidised contracts for substituting female victims of gender-based violence. 2005 - December 2010  2.764 138 5.0  Subsidised contracts for substituting female victims of gender-based violence. 2005 - December 2010  2.764 511 4.7  2.007 13,291 569 4.3  2.008 16,883 641 3.8  2.009 22,010 794 3.6  Aid for change of address January 2005 to December 2010  Requeste gented. Art. 27 Comprehensive Law, 2006 to 31 December 2010  Requeste gented. Art. 27 Comprehensive Law, 2006 to 31 December 2010  Requeste gented. Art. 27 Comprehensive Law, 2006 to 31 December 2010  TEMPORARY RESIDENCE AND WORK PERMITS GRANTED TO FOREIGN VICTIMS OF GENDER-BASED VIOLENCE  March 2005 to December 2010 35.8 823 35.8 19 2.3  I January 2010 to 31 December 2010 35.8 823 35.8 19 2.3	Number of active devices as of 31 December 2010					16			
3 September 2007 to 31 December 2010   100.0   10.170   4.5   Made by user   75.9   172,208   76.7   7.797   4.5   Made by the pursons   21.4   48,533   21.1   2,149   44   48,533   21.1   2,149   44   48,533   21.1   2,149   44   48,533   21.1   2,149   44   48,533   2.1   2,149   44   2.1   2,149   44   2.1   2,149   44   2.1   2,149   44   2.1   2,149   44   2.1   2,149   44   2.1   2,149   44   2.1   2,149   44   2.1   2,149   2		н вү теі	E-ASSISTAN	CE AND L	EGAL				
Total number of calls   100.0   226,904   100.0   10,170   4.5   Made by user   75.9   172,208   76.7   7.797   4.5   Made by friend/family members   21.4   48,533   21.1   2,149   4.4   4.5									
Made by friend/family members   214   48,533   21.1   2,149   44   44   Made by other persons   2.7   6,163   2.2   224   3.7		100.0	226,904	100.0	10,170	4-5			
Made by other persons   2.7   6,163   2.2   224   3.7	The state of the s		172,208		7,797	4-5			
ATENPRO USERS (Tele-assistance and protection service for victims of gender-based violence) - 31 December 2010  Registered since 2005  100.0 33,373 100.0 1,063 3.2  Unregistered since 2005  1073.5 24,543 67.6 719 2.9  Registered users as of 31 December 2010  26.5 8,830 32.4 344 3.9  ECONOMIC AND LABOUR RIGHTS  Subsidised contracts for female victims of gender-based violence. 2003 - December 2010  2,764 138 5.0  Subsidised contracts for substituting female victims of gender-based violence. 2005 - December 2010  490 16 3.3  Female victims of violence claiming the labour-market insertion benefit (RAI)  2006  10,924 511 4-7  2007  13,291 569 4-3  2008  16,883 641 3.8  2009  2009 22,010 794 3.6  2010  Aid for change of address January 2005 to December 2010  7,864 454 5.8  Financial aid granted, Art. 27 Comprehensive Law, 2006 to 31 December 2010  Requests granted  TEMPORARY RESIDENCE AND WORK PERMITS GRANTED TO FOREIGN VICTIMS OF GENDER-BASED VIOLENCE  March 2005 to December 2010 100.0 2,301 100.0 53 2.3  1 January 2010 to 31 December 2010  FATAL VICTIMS OF GENDER-BASED VIOLENCE  1 January 2003 to 31 December 2010 100.0 545 100.0 25 4.6									
31 December 2010   Registered since 2005   100.0   33,373   100.0   1,063   3.2				r-based v	iolence) -	34			
Unregistered Users as of 31 December 2010 24,543 67.6 71.9 2.9 Registered Users as of 31 December 2010 26.5 8,830 32.4 344 3.9  ECONOMIC AND LABOUR RIGHTS Subsidised contracts for female victims of gender-based violence. 2003 - December 2010 2,764 138 5.0  Subsidised contracts for substituting female victims of gender-based violence. 2005 - December 2010 490 16 3.3  Female victims of violence claiming the labour-market insertion benefit (RAI) 2006 10,924 511 4.7 2007 13,291 569 4.3 2009 22,010 794 3.6 2009 22,010 794 3.6 2009 22,010 794 3.6 25,512 921 3.6  Aid for change of address January 2005 to December 2010 7,864 454 5.8  Financial aid granted, Art. 27 Comprehensive Law, 2006 to 31 December 2010 Requests granted 1044 125 12.0  TEMPORARY RESIDENCE AND WORK PERMITS GRANTED TO FOREIGN VICTIMS OF GENDER-BASED VIOLENCE March 2005 to December 2010 35.8 823 35.8 19 2.3  FATAL VICTIMS OF GENDER-BASED VIOLENCE 1 January 2003 to 31 December 2010 100.0 545 100.0 25 4.6	31 December 2010								
Registered users as of 31 December 2010   26.5   8,830   32.4   344   3.9									
Subsidised contracts for female victims of gender-based violence. 2003 - December 2010  2,764  138  5.0  Subsidised contracts for substituting female victims of gender-based violence. 2005 - December 2010  490  16  33  Female victims of violence claiming the labour-market insertion benefit (RAI)  2006  10,924  511  4-7  2007  13,291  569  4.3  2009  16,883  641  3.8  2009  22,010  794  3.6  Aid for change of address January 2005 to December 2010  7,864  454  5.8  Financial aid granted, Art. 27 Comprehensive Law, 2006 to 31 December 2010  Requests granted  1044  125  12.0  TEMPORARY RESIDENCE AND WORK PERMITS GRANTED TO FOREIGN VICTIMS OF GENDER-BASED VIOLENCE  March 2005 to December 2010  100.0  2,301  100.0  53  2,3  1 January 2010 to 31 December 2010  545  100.0  25  46									
Subsidised contracts for female victims of gender-based violence. 2003 - December 2010  2,764  138  5.0  Subsidised contracts for substituting female victims of gender-based violence. 2005 - December 2010  490  16  33  Female victims of violence claiming the labour-market insertion benefit (RAI)  2006  10,924  511  4-7  2007  13,291  569  4.3  2009  16,883  641  3.8  2009  22,010  794  3.6  Aid for change of address January 2005 to December 2010  7,864  454  5.8  Financial aid granted, Art. 27 Comprehensive Law, 2006 to 31 December 2010  Requests granted  1044  125  12.0  TEMPORARY RESIDENCE AND WORK PERMITS GRANTED TO FOREIGN VICTIMS OF GENDER-BASED VIOLENCE  March 2005 to December 2010  100.0  2,301  100.0  53  2,3  1 January 2010 to 31 December 2010  545  100.0  25  46	ECONOMIC AND LABOUR RIGHTS								
2,764   138   5.0		e. 2003 - D	ecember 2010						
Age			2,764	L	138	5.0			
Remale victims of violence claiming the labour-market insertion benefit (RAI)   2006   10,924   511   4.7   13,291   569   4.3   2007   13,291   569   4.3   2008   22,010   794   3.6   22,010   794   3.6   22,010   25,512   921   3.6   2010   25,512   921   3.6   2010   25,512   921   3.6   2010   25,512   921   3.6   2010   25,512   2010   2010   25,512   2010   2010   2010   2010   2010   2010   2010   2010   2010   2010   2010   2010   25,512   2010	Subsidised contracts for substituting female victims of gender-	ased violer		mber 2010	*6				
10,924	Female victims of violence claiming the labour-market insertion ber	nefit (RAI)	490		20	3-3			
16,883   1641   3.8   2009   22,010   794   3.6   3.6   2010   25,512   921   3.6	2006								
22,010 794 3.6 22,010 794 3.6 25,512 921 3.6  Aid for change of address January 2005 to December 2010  7,864 454 5.8  Financial aid granted, Art. 27 Comprehensive Law, 2006 to 31 December 2010 Requests granted 1044 125 12.0  TEMPORARY RESIDENCE AND WORK PERMITS GRANTED TO FOREIGN VICTIMS OF GENDER-BASED VIOLENCE  March 2005 to December 2010 100.0 2,301 100.0 53 2.3 1 January 2010 to 31 December 2010 35.8 823 35.8 19 2.3  FATAL VICTIMS OF GENDER-BASED VIOLENCE 1 January 2003 to 31 December 2010 100.0 545 100.0 25 4.6					-				
2010 25,512 921 3.6  Aid for change of address January 2005 to December 2010 7,864 454 5.8  Financial aid granted, Art. 27 Comprehensive Law, 2006 to 31 December 2010  Requests granted 1044 125 12.0  TEMPORARY RESIDENCE AND WORK PERMITS GRANTED TO FOREIGN VICTIMS OF GENDER-BASED VIOLENCE  March 2005 to December 2010 100.0 2,301 100.0 53 2.3  1 January 2010 to 31 December 2010 35.8 823 35.8 19 2.3  FATAL VICTIMS OF GENDER-BASED VIOLENCE  1 January 2003 to 31 December 2010 100.0 545 100.0 25 4.6				I	-				
Aid for change of address January 2005 to December 2010  7,864  454  5.8  Financial aid granted, Art. 27 Comprehensive Law, 2006 to 31 December 2010  Requests granted  1044  125  12.0  TEMPORARY RESIDENCE AND WORK PERMITS GRANTED TO FOREIGN VICTIMS OF GENDER-BASED VIOLENCE  March 2005 to December 2010  100.0  2,301  100.0  53  2,3  1 January 2010 to 31 December 2010  35.8  823  35.8  10  23  FATAL VICTIMS OF GENDER-BASED VIOLENCE  1 January 2003 to 31 December 2010  100.0  545  100.0  25  46				l					
Pinancial aid granted, Art. 27 Comprehensive Law, 2006 to 31 December 2010   1044   125   12.0	Aid for change of address January 2005 to December 2010								
1044   125   12.0	Pinancial aid granted, Art. 27 Comprehensive Law, 2006 to 31 Dece	mber 2010	7,864		454	5.8			
March 2005 to December 2010 100.0 2,301 100.0 53 2,3 1 January 2010 to 31 December 2010 35.8 823 35.8 19 2,3 FATAL VICTIMS OF GENDER-BASED VIOLENCE 1 January 2003 to 31 December 2010 100.0 545 100.0 25 4.6		3413	1044		125	12.0			
1 January 2010 to 31 December 2010 35.8 823 35.8 19 2.3  FATAL VICTIMS OF GENDER-BASED VIOLENCE  1 January 2003 to 31 December 2010 100.0 545 100.0 25 4.6	TEMPORARY RESIDENCE AND WORK PERMITS GRANT	ED TO FOR	REIGN VICTIM	S OF GENI	DER-BASED V	TOLENCE			
1 January 2010 to 31 December 2010 35.8 823 35.8 19 2.3  FATAL VICTIMS OF GENDER-BASED VIOLENCE  1 January 2003 to 31 December 2010 100.0 545 100.0 25 4.6	March 2005 to December 2010	100.0	2,301	100.0	53	23			
1 January 2003 to 31 December 2010 100.0 545 100.0 25 4.6									
1 January 2003 to 31 December 2010 100.0 545 100.0 25 4.6	FATAL VICTIMS OF GENDER-BASED VIOLENCE								
		100.0	545	100.0	25	46			
184 75 0.0 2 27	1 January 2010 to 31 December 2010	13-4	73	8.0	2	27			

****		1	OTAL	м	ladrid	Madrid %		
	MADRID	Vertical %	Number	Vertical N	Number	of TOTAL		
POPULATION	N - 1 January 2010							
Total population		100.0	47,021,031	100.0	6,458,684	13-7		
Women aged 15	and over	43-4	20,425,182	44.2	2,855,932	14.0		
COMPLAINTS OF GENDER-BASED VIOLENCE - January 2007 to December 2010								
	2007		126,293		18,975	15.0		
	2008		142,125		22,480	15.8		
	2009		135,540		20,863	154		
	2010		134,105		21,195	15.8		
WOMEN WITH	H ACTIVE POLICE ASSISTANCE 31 December	2010						
	women with active police assistance	100.0	95.597	100.0	20,195	213		
	ive police protection	33-3	31,850	41.8	8,437	26.7		
	ERVING SENTENCES IN PENITENTIARY CEN							
31 December 2		TRES PO	OSNUSK-BA	SED VIOL	ENCE OFFENS			
		100.0	5,030	100.0	516	11.1		
ELECTRONIC	C MONITORING DEVICES FOR GENDER-B	ASED VIO	DLENCE					
	ve devices as of 31 December 2010	1000	, Laure La			233		
realiser of the	3 2000					-05		
ADVICE SER	ER-BASED VIOLENCE CALLS DEALT WITH VICE, 2007 to 31 December 2010	BYTELE	-ASSISTANCI	E AND LE	GAL			
Total number of		100.0	226,904	100.0	54,761	24.2		
	Made by user	75-9	172,208	76.1	41,696	24.2		
	Made by friend/family members	21.4	48,533	21.2	11,620	24.0		
	Made by other persons	27	6,163	2.6	1,445	23.6		
31 December	SERS (Tele-assistance and protection services	e for victi	ms of gender	based vio	lence) -			
Registered since		100.0	33,373	100.0	4,697	14.1		
Unregistered		73-5	24,543	70.2	3,296	13-4		
Registered user	s as of 31 December 2010	26.5	8,830	29.8	1,401	15.9		
ECONOMIC A	ND LABOUR RIGHTS							
Subsidised cont	tracts for female victims of gender-based violence.	2003 - Dec	ember 2010					
0.1.111		1.1.1	2,764		212	7.7		
Subsidised conf	tracts for substituting female victims of gender-base	sed violence	e_ 2005 - Decem	ber 2010	55	11.2		
Female victims of	of violence claiming the labour-market insertion benef	it (RAI)	7,70					
	2006		10,924		715	6.5		
l .	2007		13,291		1,186	6.8 7.0		
	2009		22,010		1,644	7.5		
	2010		25,512		1,956	7.7		
Aid for change of	address January 2005 to December 2010		7,864		723	9.2		
Financial aid gra	anted, Art. 27 Comprehensive Law, 2006 to 31 Decemb	XIF 2010	79,004		/-0	y-a		
	Requests granted		1,044		38	3.6		
TEMPORARY	RESIDENCE AND WORK PERMITS GRANTEI	TO FORE	IGN VICTIMS	OF GEND	ER-BASED VIO	LENCE		
March 2005 to	December 2010	100.0	2,301	100.0	299	13.0		
1 January 2010	to 31 December 2010	35-8	823	35-5	106	12.9		
FATAL VICTO	MS OF GENDER-BASED VIOLENCE							
	to 31 December 2010	100.0	545	100.0		0.4		
	to 31 December 2010	13.4	545 73	13.7	7	94 9.6		



**** MURCIA	1	TOTAL	м	turda	Murcia %
BIORCIA	Vertical X	Number	Vertical X	Number	of TOTAL
POPULATION - 1 January 2010					
Total population	100.0	47,021,031	100.0	1,461,979	3.1
Women aged 15 and over	434	20,425,182	40.9	598,520	2.9
COMPLAINTS OF GENDER-BASED VIOLENCE - Janu	ary 2007 to	December 20	10		
2007		126,293		4,872	3-9
2008		142,125		6,189	44
2009		135,540		6,085	45
2010		134,105		5.513	41
WOMEN WITH ACTIVE POLICE ASSISTANCE 31 Decemb	er 2010				
Total number of women with active police assistance	100.0	95.597	100.0	3,509	3-7
Women with active police protection	33-3	31,850	43-9	1,540	49
PRISONERS SERVING SENTENCES IN PENITENTIARY C 31 December 2010	ENTRES FO	R GENDER-BA	SED VIOLI	ENCE OFFENS	ES
	100.0	5,030	100.0	160	3-4
ELECTRONIC MONITORING DEVICES FOR GENDER	-BASED VIO	DLENCE			
Number of active devices as of 31 December 2010					6
016 - GENDER-BASED VIOLENCE CALLS DEALT WIT	TH BY TELE	-ASSISTANCI	E AND LEG	GAL	
ADVICE SERVICE, 3 September 2007 to 31 December 2010					
Total number of calls	100.0	226,904	100.0	6,835	
Made by user	75-9	172,208	76.8	5,252	3.0 3.1
Made by friend/family members	21.4	48,533	20.5	1,400	2.9
Made by other persons	2.7	6,163	27	183	3.0
ATENPRO USERS (Tele-assistance and protection ser	vice for victi	ms of gender-	based vio	lence) -	
31 December 2010 Registered since 2005	100.0	33,373	100.0	504	1.5
Unregistered	73-5	24.543	72.0	363	1.5
Registered users as of 31 December 2010	26.5	8,830	28.0	141	1.6
ECONOMIC AND LABOUR RIGHTS					
Subsidised contracts for female victims of gender-based violen	ce. 2003 - Dec	ember 2010			
		2,764		30	1.1
Subsidised contracts for substituting female victims of gender-	based violence		ber 2010	7	14
Female victims of violence claiming the labour-market insertion be	enefit (RAI)	490		7	4
2006		10,924		273	2.5
2009		13,291		330	2.5
2009		16,883		496 795	2.9 3.6
2010		25,512		1,059	4.2
Ald for change of address January 2005 to December 2010		7,864		139	1.8
Financial aid granted, Art. 27 Comprehensive Law, 2006 to 31 Deor	ember 2010				
Requests granted		1,044		0	0.0
	TED TO BORE	IGN VICTIMS	OF GENDE	R-BASED VIO	LENCE
TEMPORARY RESIDENCE AND WORK PERMITS GRANT	ED TO FORE				
	100.0	2,301	100.0	154	6.7
TEMPORARY RESIDENCE AND WORK PERMITS GRANT		2,301 823	100.0 34-4	154 53	6.7 6.4
TEMPORARY RESIDENCE AND WORK PERMITS GRANT March 2005 to December 2010	100.0				
TEMPORARY RESIDENCE AND WORK PERMITS GRANT March 2005 to December 2010 1 January 2010 to 31 December 2010	100.0				



Vertical   Number   Vertical   Verti	**** NAVARRE	1	OTAL	Navarre		Navarre %
Total population	NAVARRE	Vertical %	Number	Vertical %	Number	of TOTAL
COMPLAINTS OF GENDER-RASED VIOLENCE - January 2007 to December 2010	POPULATION - 1 January 2010					
COMPIAINTS OF GENDER-BASED VIOLENCE - January 2007 to December 2010   2007   126,293   1,377   1.1   2008   142,125   1,490   1.0   2009   135,540   1,236   0.9   2010   34,405   1,470   1.1   1.1   2006   34,405   1,470   1.1   2006   34,405   1,470   1.1   2006   34,405   1,470   1.1   2006   2010   34,405   1,470   1.1   2006   2010   34,405   1,470   1.1   2006   2010   33,33   31,80   15,4   104   0.3   2010   2	Total population	100.0	47,021,031	100.0	636,924	14
2007   126,293   1,377   1.1	Women aged 15 and over	43-4		42.6		
142,125	COMPLAINTS OF GENDER-BASED VIOLENCE - Januar	y 2007 to	December 20:	10		
142,125	2007		126,293		1,377	11
2009   235,540   1,235   0.9   234,105   1.470   1.1					-	1.0
Total number of women with active police assistance   100.0   95.597   100.0   676   0.7	2009					0.9
Total number of women with active police assistance   100.0   95,597   100.0   676   0.7	2010		134,105		1,470	1.1
Total number of women with active police assistance   100.0   95,597   100.0   676   0.7	WOMEN WITH ACTIVE POLICE ASSISTANCE 31 December	2010				
Women with active police protection   33.3   31.850   15.4   104   0.3			95597	100.0	676	0.7
100.0   5.030   100.0   55   1.2	Women with active police protection	33-3		15-4	104	
ELECTRONIC MONITORING DEVICES FOR GENDER-BASED VIOLENCE		TRES FO	R GENDER-BA	SED VIOL	ENCE OFFENS	ES
Number of active devices as of 31 December 2010   1		100.0	5,030	100.0	55	1.2
100.0   226,904   100.0   2,535   1.1	ELECTRONIC MONITORING DEVICES FOR GENDER-B	ASED VI	LENCE			
ADVICE SERVICE, 3 September 2007 to 31 December 2010  Total number of calls  Mask by user 75-9 172,208 75-3 1,908 1.1  Mask by friend/family members 21.4 48,533 22.6 573 1.2  Mask by friend/family members 22.7 6,163 2.1 54 0.9  ATENPRO USERS (Tele-assistance and protection service for victims of gender-based violence)  31 December 2010  Ragistered since 2005  100.0 33,373 100.0 25 0.1  Unregistered 73-5 24,543 64.0 16 0.1  Registered users as of 31 December 2010  26.5 8,830 36.0 9 0.1  ECONOMIC AND LABOUR RIGHTS  Subsidised contracts for female victims of gender-based violence. 2003 - December 2010  ECONOMIC AND LABOUR RIGHTS  Subsidised contracts for substituting female victims of gender-based violence. 2003 - December 2010  2.764 18 0.7  Subsidised contracts for substituting female victims of gender-based violence. 2005 - December 2010  2.764 18 0.7  Subsidised victims of violence claiming the labour-market insertion benefit (RAI)  2006  2009  10,924 65 0.6  2009 13,291 80 0.6  2009 16,883 110 0.7  2009 22,010 132 0.6  Add for change of address January 2005 to December 2010  Requeste granted  1,044 0 0.0  TEMPORARY RESIDENCE AND WORK PERMITS GRANTED TO FOREIGN VICTIMS OF GENDER-BASED VIOLENCE  March 2005 to December 2010 1,040 2,301 1,040 2 0.1  January 2005 to 31 December 2010 2,545 1,55	Number of active devices as of 31 December 2010					1
Total number of calls		BYTELE	-ASSISTANCI	E AND LE	GAL	
Total number of calls						
Made by user   75-9   172,208   75-3   1,908   1.1   Made by friend/family members   21.4   48,533   22.6   573   1.2   1.2   48,533   22.6   573   1.2   1.2   48,533   22.6   573   1.2   1.		1000	206 204	****	0.000	
Made by friend/family moments   21.4   48,533   22.6   573   1.2   54   0.9						
ATENPRO USERS (Tele-assistance and protection service for victims of gender-based violence) - 31 December 2010  Registered since 2005  Unregistered  100.0  33,373  100.0  25  0.1  Unregistered users as of 31 December 2010  ECONOMIC AND LABOUR RIGHTS  Subsidised contracts for female victims of gender-based violence. 2003 - December 2010  Subsidised contracts for substituting female victims of gender-based violence. 2005 - December 2010  Subsidised contracts for substituting female victims of gender-based violence. 2005 - December 2010  Subsidised contracts for substituting female victims of gender-based violence. 2005 - December 2010  Subsidised contracts for substituting female victims of gender-based violence. 2005 - December 2010  490  53  10.8  Female victims of violence claiming the labour-market insertion benefit (RAI)  2006  2007  10,924  65  0.6  2009  22,010  32,291  80  0.6  2009  22,010  32,291  80  0.6  2009  22,010  32,291  80  0.6  2006  Aid for change of address January 2005 to December 2010  Requests granted  TEMPORARY RESIDENCE AND WORK PERMITS GRANTED TO FOREIGN VICTIMS OF GENDER-BASED VIOLENCE  March 2005 to December 2010  100.0  2,301  100.0  2,301  100.0  2  0.1  1January 2010 to 31 December 2010  100.0  545  100.0  8  15		21.4		22.6	573	
100.0   33,373   100.0   25   0.1						0.9
100.0   33,373   100.0   25   0.1		e for victi	ms of gender-	based vio	lence) -	
Unregistered   73.5   24,543   64.0   16   0.1		100.0	33,373	100.0	25	0.1
ECONOMIC AND LABOUR RIGHTS   Subsidised contracts for female victims of gender-based violence. 2003 - December 2010   2,764   18   0.7	Unregistered		24,543		16	
Subsidised contracts for female victims of gender-based violence. 2003 - December 2010  2,764  18 0.7  Subsidised contracts for substituting female victims of gender-based violence. 2005 - December 2010  490  53 10.8  Female victims of violence claiming the labour-market insertion benefit (RAI)  2006  2007  10,924  65 0.6 2007  13,291 80 0.6 2008  16,883 110 0.7 2009 22,010 132 0.6 205,512 162 0.6  Aid for change of address January 2005 to December 2010  Financial aid granted, Art. 27 Comprehensive Law, 2006 to 31 December 2010  Requests granted  1,044 0 0.0  TEMPORARY RESIDENCE AND WORK PERMITS GRANTED TO FOREIGN VICTIMS OF GENDER-BASED VIOLENCE  March 2005 to December 2010 1,January 2010 to 31 December 2010 35.8 823 100.0 2 545 100.0 8 1.5	Registered users as of 31 December 2010	26.5	8,830	36.0	9	0.1
2,764   18   0.7	ECONOMIC AND LABOUR RIGHTS					
Subsidised contracts for substituting female victims of gender-based violence. 2005 - December 2010  490 53 10.8  Pemale victims of violence claiming the labour-market insertion benefit (RAI)  2006 10,924 65 0.6  2007 13,291 80 0.6  2008 16,883 110 0.7  2009 22,010 132 0.6  Aid for change of address January 2005 to December 2010  Financial aid granted, Art. 27 Comprehensive Lew, 2006 to 31 December 2010  Itaquata granted  1,044 0 0.0  TEMPORARY RESIDENCE AND WORK PERMITS GRANTED TO FOREIGN VICTIMS OF GENDER-BASED VIOLENCE  March 2005 to December 2010 100.0 2,301 100.0 2 0.1  1,January 2010 to 31 December 2010 35.8 823 100.0 2 0.2  FATAL VICTIMS OF GENDER-BASED VIOLENCE  1,January 2003 to 31 December 2010 100.0 545 100.0 8 1.5	Subsidised contracts for female victims of gender-based violence.	2003 - Dec	ember 2010			
Age					18	0.7
Remaile victims of violence claiming the labour-market insertion benefit (RAI)   2006   10,924   65   0.6   2007   13,291   80   0.6   16,883   110   0.7   2009   22,010   132   0.6   25,512   162   0.6   2000   25,512   162   0.6   2000   25,512   162   0.6   2000   25,512   2000   200	Subsidised contracts for substituting female victims of gender-ba	sed violence		ber 2010		1 208
2007 13,291 80 0.6 2008 16,883 110 0.7 2009 22,010 132 0.6 2010 25,512 162 0.6  Aid for change of address January 2005 to December 2010  Requests granted 160 2.0  TEMPORARY RESIDENCE AND WORK PERMITS GRANTED TO FOREIGN VICTIMS OF GENDER-BASED VIOLENCE  March 2005 to December 2010 100.0 2,301 100.0 2 0.1 1 January 2010 to 31 December 2010 35.8 823 100.0 2 0.2  FATAL VICTIMS OF GENDER-BASED VIOLENCE  1 January 2003 to 31 December 2010 100.0 545 100.0 8 1.5	Female victims of violence claiming the labour-market insertion benefit	fit (RAI)	430		- 33	10.0
16,883   110   0.7						
2009 2010 132 0.6 25,512 162 0.6  Aid for change of address January 2005 to December 2010 7,864 160 2.0  Financial aid granted, Art. 27 Comprehensive Law, 2006 to 31 December 2010 Requests granted 1,044 0 0.0  TEMPORARY RESIDENCE AND WORK PERMITS GRANTED TO FOREIGN VICTIMS OF GENDER-BASED VIOLENCE  March 2005 to December 2010 100.0 2,301 100.0 2 0.1  1 January 2010 to 31 December 2010 35.8 823 100.0 2 0.2  FATAL VICTIMS OF GENDER-BASED VIOLENCE  1 January 2003 to 31 December 2010 100.0 545 100.0 8 1.5						
25,512 162 0.6  Aid for change of address January 2005 to December 2010  7,864 160 2.0  Financial aid granted, Art. 27 Comprehensive Law, 2006 to 31 December 2010 Requests granted  1,044 0 0.0  TEMPORARY RESIDENCE AND WORK PERMITS GRANTED TO FOREIGN VICTIMS OF GENDER-BASED VIOLENCE  March 2005 to December 2010 100.0 2,301 100.0 2 0.1  1 January 2010 to 31 December 2010 35.8 823 100.0 2 0.2  FATAL VICTIMS OF GENDER-BASED VIOLENCE  1 January 2003 to 31 December 2010 100.0 545 100.0 8 1.5						
7,864   160   2.0						-
Financial aid granted, Art. 27 Comprehensive Lew, 2006 to 31 December 2010   1,044   0   0.0     Requests granted   1,044   0   0.0     TEMPORARY RESIDENCE AND WORK PERMITS GRANTED TO FOREIGN VICTIMS OF GENDER-BASED VIOLENCE     March 2005 to December 2010   100.0   2,301   100.0   2   0.1     1 January 2010 to 31 December 2010   35.8   823   100.0   2   0.2     FATAL VICTIMS OF GENDER-BASED VIOLENCE     1 January 2003 to 31 December 2010   100.0   545   100.0   8   1.5	Aid for change of address January 2005 to December 2010		7.864		160	20
TEMPORARY RESIDENCE AND WORK PERMITS GRANTED TO FOREIGN VICTIMS OF GENDER-BASED VIOLENCE  March 2005 to December 2010 100.0 2,301 100.0 2 0.1  1 January 2010 to 31 December 2010 35.8 823 100.0 2 0.2  FATAL VICTIMS OF GENDER-BASED VIOLENCE  1 January 2003 to 31 December 2010 100.0 545 100.0 8 1.5		ber 2010				
March 2005 to December 2010 100.0 2,301 100.0 2 0.1 1 January 2010 to 31 December 2010 35.8 823 100.0 2 0.2 FATAL VICTIMS OF GENDER-BASED VIOLENCE 1 January 2003 to 31 December 2010 100.0 545 100.0 8 1.5						
1 January 2010 to 31 December 2010 35.8 823 100.0 2 0.2  FATAL VICTIMS OF GENDER-BASED VIOLENCE 1 January 2003 to 31 December 2010 100.0 545 100.0 8 1.5	TEMPORARY RESIDENCE AND WORK PERMITS GRANTEI	TO FORE	IGN VICTIMS	OF GEND	ER-BASED VIO	DLENCE
1 January 2010 to 31 December 2010 35.8 823 100.0 2 0.2  FATAL VICTIMS OF GENDER-BASED VIOLENCE 1 January 2003 to 31 December 2010 100.0 545 100.0 8 1.5	March 2005 to December 2010	100.0	2,301	100.0	2	0.1
1 January 2003 to 31 December 2010 100.0 545 100.0 8 1.5					2	0.2
1 January 2003 to 31 December 2010 100.0 545 100.0 8 1.5	FATAL VICTIMS OF GENDER-BASED VIOLENCE					
		100.0	545	100.0	8	1.5
1 January 2010 to 31 December 2010 13.4 73 0.0 0 0.0					0	



Number   Number   Vortact   Number   Vortact   Number   Of TOTAL	****	BASQUE COUNTRY	1	OTAL	Bas que Country		Basque
Total population	***	BASQUECOUNTEL	Vertical N	Number	Vertical N	Number	
Vision   1994   1904	POPULATION - 1 Ja	nuary 2010					
COMPLAINTS OF GENDER-BASED VIOLENCE - January 2007 to December 2010   26,293   3,444   2.7   2008   42,125   3,739   2.6   40,058   3.0   2009   315,540   4.058   3.0   2.8	Total population		100.0	47,021,031	100.0	2,178,339	4.6
2007   126,293   3,444   2.7   2008   142,125   3,739   2.6   2.6   2009   344,05   3.799   2.6   2.8   2009   3,44,05   3.698   2.8   2	Women aged 15 and over		434	20,425,182	44.7	973.575	4.8
2008   142,125   3,739   2,6   2009   235,540   4,058   3.0   2.8	COMPLAINTS OF GE	ENDER-BASED VIOLENCE - Januar	y 2007 to	December 20:	10		
2008   142,125   3,739   2,6   2009   235,540   4,058   3.0   2.8	2007			126,293		3,444	2.7
### Subsidised contracts for female victims of gender-based violence 2010  ### Subsidised contracts for female victims of gender-based violence. 2003 - December 2010  ### December 2010  ### Subsidised contracts for female victims of gender-based violence. 2003 - December 2010  ### Subsidised contracts for gender-based violence. 2003 - December 2010  ### Subsidised contracts for gender-based violence. 2003 - December 2010  ### Subsidised contracts for gender-based violence. 2003 - December 2010  ### Subsidised contracts for gender-based violence. 2003 - December 2010  ### Subsidised contracts for gender-based violence. 2003 - December 2010  ### Subsidised contracts for gender-based violence. 2003 - December 2010  ### Subsidised contracts for gender-based violence. 2003 - December 2010  ### Subsidised contracts for gender-based violence. 2003 - December 2010  ### Subsidised contracts for gender-based violence. 2003 - December 2010  ### Subsidised contracts for gender-based violence. 2003 - December 2010  ### Subsidised contracts for gender-based violence. 2003 - December 2010  ### Subsidised contracts for gender-based violence. 2003 - December 2010  ### Subsidised contracts for gender-based violence. 2003 - December 2010  ### Subsidised contracts for gender-based violence. 2003 - December 2010  ### Subsidised contracts for gender-based violence. 2003 - December 2010  ### Subsidised contracts for gender-based violence. 2003 - December 2010  ### Subsidised contracts for gender-based violence. 2003 - December 2010  ### Subsidised contracts for gender-based violence. 2003 - December 2010  ### Subsidised contracts for gender-based violence. 2005 - December 2010  ### Subsidised contracts for gender-based violence. 2005 - December 2010  ### Subsidised contracts for gender-based violence. 2005 - December 2010  ### Subsidised contracts for gender-based violence. 2005 - December 2010  ### Subsidised contracts for gender-based violence. 2005 - December 2010  ### Subsidised contracts for gender-based violence. 2005 - Decembe							
Total number of comes with active police assistance   100.0   95.597   100.0   121   0.1							
Total number of women with active police assistance   100.0   95,597   100.0   121   0.1	2010			134,105		3,691	28
Total number of women with active police assistance   100.0   95,597   100.0   121   0.1	WOMEN WITH ACTIV	E POLICE ASSISTANCE 31 December	2010				
Women with active police protection   33.3   31.850   47.9   58   0.2				95.597	100.0	121	0.1
100.0   5.030   100.0   262   5.6			33-3		47-9	58	0.2
ELECTRONIC MONITORING DEVICES FOR GENDER-BASED VIOLENCE     Number of active devices as of 31 December 2010   10		SENTENCES IN PENITENTIARY CEN	TRES FO	R GENDER-BA	SED VIOL	ENCE OFFENS	ES
ELECTRONIC MONITORING DEVICES FOR GENDER-BASED VIOLENCE   Number of active devices as of 31 December 2010   10	31 December 2010						
Number of active devices as of 31 December 2010   100			100.0	5,030	100.0	262	5.6
016 — GENDER-BASED VIOLENCE CALLS DEALT WITH BY TELE-ASSISTANCE AND LEGAL ADVICE SERVICE, 3 September 2007 to 31 December 2010  Total number of calls	ELECTRONIC MONI	TORING DEVICES FOR GENDER-B	ASED VI	DLENCE			
ADVICE SERVICE, 3 September 2007 to 31 December 2010  Total number of calls  Made by user 75-9 172,208 72-6 44.95 24 44.8533 24-9 14.38 3.0 Made by friend/family members 27 6,163 25 143 23  ATENPRO USERS (Tele-assistance and protection service for victims of gender-based violence) 31 December 2010 Ragistered since 2005 10.0.0 33,373 10.0.0 3522 1.1 Registered users as of 31 December 2010 26-5 8,830 23.0  BECONOMIC AND LABOUR RIGHTS Subsidised contracts for female victims of gender-based violence. 2003 - December 2010  ECONOMIC AND LABOUR RIGHTS Subsidised contracts for substituting female victims of gender-based violence. 2003 - December 2010 2-764 50 18 Subsidised contracts for substituting female victims of gender-based violence. 2005 - December 2010 2-764 50 18 Subsidised contracts for substituting female victims of gender-based violence. 2005 - December 2010 2-764 30 10,924 166 1.5 2006 10,924 1666 1.5 2007 13,291 2008 16,883 277 1.6 2009 22,010 352 1.6 2009 22,010 352 1.6 2009 22,010 352 1.6 2000 28,512 411 1.6  Add for change of address January 2005 to December 2010 Requested granted 1,044 0 0.0  TEMPORARY RESIDENCE AND WORK PERMITS GRANTED TO FOREIGN VICTIMS OF GENDER-BASED VIOLENCE March 2005 to December 2010 100.0 2,301 100.0 128 56 13anuary 2003 to 31 December 2010 100.0 545 100.0 19 35	Number of active device	es as of 31 December 2010					10
Total number of calls		ED VIOLENCE CALLS DEALT WITH	BYTELE	-ASSISTANCI	E AND LE	GAL	
Total number of calls		or December 2010					
Mask by user   75.9   172,208   72.6   4,195   2.4   48,533   24.9   1,438   3.0		31 December 2010	100.0	206.004	1 2000	I ===6	25
Made by other persons   2.7   6,163   2.5   143   2.3		MET					
ATENPRO USERS (Tele-assistance and protection service for victims of gender-based violence) - 31 December 2010  Registered since 2005							
31 December 2010   100.0   33,373   100.0   352   1.1							2.3
Registered since 2005		ele-assistance and protection service	e for victi	ms of gender-	based vio	olence) -	
Registered users as of 31 December 2010   26.5   8,830   23.0   81   0.9			100.0	33,373	100.0	352	1.1
Subsidised contracts for female victims of gender-based violence. 2003 - December 2010   2,764   50   1.8		_					
Subsidised contracts for female victims of gender-based violence. 2003 - December 2010  2,764	Registered users as of 3:	i December 2010	26.5	8,830	23.0	81	0.9
2,764   50   1.8	ECONOMIC AND LAB	OUR RIGHTS					
Subsidised contracts for substituting female victims of gender-based violence. 2005 - December 2010  490 48 9.8  Female victims of violence claiming the labour-market insertion benefit (RAI)  2006 10,924 166 1.5  2007 13,291 227 1.7  2008 16,883 277 1.6  2009 22,010 352 1.6  2009 22,010 352 1.6  Aid for change of address January 2005 to December 2010  Financial aid granted, Art. 27 Comprehensive Law, 2006 to 31 December 2010  Requests granted  1,044 0 0.0  TEMPORARY RESIDENCE AND WORK PERMITS GRANTED TO FOREIGN VICTIMS OF GENDER-BASED VIOLENCE  March 2005 to December 2010 100.0 2,301 100.0 128 5.6  1 January 2010 to 31 December 2010 35.8 823 53.1 68 83  FATAL VICTIMS OF GENDER-BASED VIOLENCE  1 January 2003 to 31 December 2020 100.0 545 100.0 19 3.5	Subsidised contracts for	female victims of gender-based violence.	2003 - Dec	ember 2010			
Ago	0.1.13[]					50	1.8
Pemale victims of violence claiming the labour-market insertion benefit (RAI)   2006   10,924   166   1.5   2007   13,291   227   1.7   16,883   277   1.6   2009   22,010   352   1.6   25,512   411   1.6   1.6   1.5   2009   22,010   22,512   411   1.6   1.6   22,512   411   1.6   22,512   411   1.6   22,512   411   2.6   2.5   2.8	Subsidised contracts for	substituting remaie victims of gender-bar	seu vioteno		Der 2010	48	9.8
2007 13,291 227 1.7 2008 16,883 277 1.6 2009 22,010 332 1.6 2009 22,010 332 1.6 2010 7,864 220 2.8  Financial aid granted, Art. 27 Comprehensive Lew, 2006 to 31 December 2010 Requests granted 1,044 0 0.0  TEMPORARY RESIDENCE AND WORK PERMITS GRANTED TO FOREIGN VICTIMS OF GENDER-BASED VIOLENCE  March 2005 to December 2010 100.0 2,301 100.0 128 5.6 1 January 2010 to 31 December 2010 35.8 823 53.1 68 8.3  FATAL VICTIMS OF GENDER-BASED VIOLENCE  1 January 2003 to 31 December 2010 100.0 545 100.0 19 3.5		e claiming the labour-market insertion benef	ît (RAI)	710			
2008 16,883 277 1.6 2009 22,010 352 1.6 2009 22,010 352 1.6 2010 25,512 411 1.6  Aid for change of address January 2005 to December 2010  7,864 220 2.8  Financial aid granted, Art. 27 Comprehensive Lew, 2006 to 31 December 2010  Requests granted 1,044 0 0.0  TEMPORARY RESIDENCE AND WORK PERMITS GRANTED TO FOREIGN VICTIMS OF GENDER-BASED VIOLENCE  March 2005 to December 2010 100.0 2,301 100.0 128 5.6 1 January 2010 to 31 December 2010 35-8 823 53.1 68 83  FATAL VICTIMS OF GENDER-BASED VIOLENCE 1 January 2003 to 31 December 2010 100.0 545 100.0 19 3.5							
22,010   352   1.6   25,512   411   1.6							
Aid for change of address January 2005 to December 2010  7,864  220  2.8  Financial aid granted, Art. 27 Comprehensive Law, 2006 to 31 December 2010  Requests granted  1,044  0  0.0  TEMPORARY RESIDENCE AND WORK PERMITS GRANTED TO FOREIGN VICTIMS OF GENDER-BASED VIOLENCE  March 2005 to December 2010  100.0  2,301  100.0  128  5.6  1 January 2010 to 31 December 2010  35.8  823  53.1  68  83  FATAL VICTIMS OF GENDER-BASED VIOLENCE  1 January 2003 to 31 December 2010  100.0  545  100.0  19  3.5				22,010		352	1.6
7,864   220   2.8		Instrumental Brownia		25,512		411	1.6
1,044   0   0.0	Aug for change of address	January 2005 to December 2010		7,864		220	28
TEMPORARY RESIDENCE AND WORK PERMITS GRANTED TO FOREIGN VICTIMS OF GENDER-BASED VIOLENCE  March 2005 to December 2010 100.0 2,301 100.0 128 5.6 1 January 2010 to 31 December 2010 35.8 823 53.1 68 83  FATAL VICTIMS OF GENDER-BASED VIOLENCE 1 January 2003 to 31 December 2010 100.0 545 100.0 19 3.5	The second secon		MF 2010	1044			00
March 2005 to December 2010 100.0 2,301 100.0 128 5.6 1 January 2010 to 31 December 2010 35.8 823 53.1 68 83  FATAL VICTIMS OF GENDER-BASED VIOLENCE 1 January 2003 to 31 December 2010 100.0 545 100.0 19 3.5							
1 January 2010 to 31 December 2010 35.8 823 53.1 68 8.3  FATAL VICTIMS OF GENDER-BASED VIOLENCE 1 January 2003 to 31 December 2010 100.0 545 100.0 19 3.5	TEMPORARY RESIDE	INCE AND WORK PERMITS GRANTEI	TO FORE	IGN VICTIMS	OF GEND	ER-BASED VIO	LENCE
FATAL VICTIMS OF GENDER-BASED VIOLENCE 1 January 2003 to 31 December 2010 100.0 545 100.0 19 3.5					100.0		5.6
1 January 2003 to 31 December 2010 100.0 545 100.0 19 3.5	1 January 2010 to 31 De	cember 2010	35.8		53.1	68	
1 January 2003 to 31 December 2010 100.0 545 100.0 19 3.5	FATAL VICTIMS OF G	ENDER-BASED VIOLENCE					
			100.0	545	100.0	10	3.5
77 17						- 6	



TO A STATE OF THE	TOTAL		oja	Rioja %			
RIOJA Vertical	Number	Vertical %	Number	of TOTAL			
POPULATION - 1 January 2010							
	7,021,031	100.0	322,415	0.7			
Women aged 15 and over 43.4 20	0,425,182	428	137,912	0.7			
COMPLAINTS OF GENDER-BASED VIOLENCE - January 2007 to Dec	ember 201	0					
•	126,293		749	0.6			
	142,125		800	0.6			
	135,540		834	0.6			
2010	134,105		660	0.5			
WOMEN WITH ACTIVE POLICE ASSISTANCE 31 December 2010							
Total number of women with active police assistance 100.0	95.597	100.0	378	0.4			
	31,850	45.0	170	0.5			
PRISONERS SERVING SENTENCES IN PENITENTIARY CENTRES FOR GE	ENDER-BAS	SED VIOL	ENCE OFFENS	ES			
31 December 2010	- man 1	100.0					
100.0	5,030	100.0	33	0.7			
ELECTRONIC MONITORING DEVICES FOR GENDER-BASED VIOLES	NCE						
Number of active devices as of 31 December 2010				3			
016 – GENDER-BASED VIOLENCE CALLS DEALT WITH BY TELE-AS ADVICE SERVICE,	SISTANCE	AND LE	GAL				
3 September 2007 to 31 December 2010	company 1						
	226,904 172,208	100.0 73.3	1,145 839	0.5			
	48,533	24.2	277	0.6			
Made by other persons 2.7	6,163	25	29	0.5			
ATENPRO USERS (Tele-assistance and protection service for victims	of gender-	based vio	lence) -				
31 December 2010 Registered since 2005 100.0	33,373	100.0	2	0.0			
Unregistered 73-5	24,543	50.0	1	0.0			
Registered users as of 31 December 2010 26.5	8,830	50.0	1	0.0			
ECONOMIC AND LABOUR RIGHTS							
Subsidised contracts for female victims of gender-based violence. 2003 - Decemb	ber 2010						
	2,764		10	0.4			
Subsidised contracts for substituting female victims of gender-based violence. 20	490	per 2010	6	1.2			
Female victims of violence claiming the labour-market insertion benefit (RAI)							
	13,291		37 49	0.3			
	16,883		56	0.3			
2009	22,010		95	0.4			
2010 25,512 136 0.5  Aid for change of address January 2005 to December 2010  7.864 80 1.0							
Financial aid granted, Art. 27 Comprehensive Law, 2006 to 31 December 2010 Requests granted	1,044	1	49	47			
	TEMPORARY RESIDENCE AND WORK PERMITS GRANTED TO FOREIGN VICTIMS OF GENDER-BASED VIOLENCE						
TEMPORARY RESIDENCE AND WORK PERMITS GRANTED TO FOREIGN							
March 2005 to December 2010 100.0	2,301	100.0	12	0.5			
March 2005 to December 2010 100.0 1 January 2010 to 31 December 2010 35.8	2,301 823	100.0 41.7	12 5	0.5 0.6			
March 2005 to December 2010  1 January 2010 to 31 December 2010  35.8  FATAL VICTIMS OF GENDER-BASED VIOLENCE							
March 2005 to December 2010 100.0 1 January 2010 to 31 December 2010 35.8							



СЕЦТА	Т	OTAL	(	Ceuta	Ceuta %			
CBOIA	Vertical N	Number	Vertical N	Number	of TOTAL			
POPULATION - 1 January 2010								
Total population	100.0	47,021,031	100.0	80,579	0.2			
Women aged 15 and over	43-4	20,425,182	38.7	31,162	0.2			
COMPLAINTS OF GENDER-BASED VIOLENCE - January 2007 to December 2010								
2007		126,293		0	0.0			
2008		142,125		0	0.0			
2009		135,540		0	0.0			
2010		134,105		0	0.0			
WOMEN WITH ACTIVE POLICE ASSISTANCE 31 December	2010							
Total number of women with active police assistance	100.0	95.597	100.0	134	0.1			
Women with active police protection	33-3	31,850	24.6	33	0.1			
PRISONERS SERVING SENTENCES IN PENITENTIARY CEN 31 December 2010	TRES FO	R GENDER-BA	SED VIOL	ENCE OFFENS	ES			
	100.0	5,030	100.0	26	0.6			
ELECTRONIC MONITORING DEVICES FOR GENDER-B	ASED VI							
Number of active devices as of 31 December 2010	ASED VI	LENCE			o			
Trainer of active devices as of 31 December 2010								
016 - GENDER-BASED VIOLENCE CALLS DEALT WITH	BYTELE	-ASSISTANCI	E AND LE	GAL				
ADVICE SERVICE, 3 September 2007 to 31 December 2010								
Total number of calls	100.0	226,904	100.0	324	0.1			
Made by user	75-9	172,208	73.8	239	0.1			
Made by friend/family members	21.4	48,533	22.8	74	0.2			
Made by other persons	27	6,163	34	11	0.2			
ATENPRO USERS (Tele-assistance and protection service	e for victi	ms of gender-	based vic	lence) -				
31 December 2010 Registered since 2005		00.000		28				
Registered since 2005 Unregistered	73-5	33,373 24,543	100.0 85.7	28	0.1			
Registered users as of 31 December 2010	26.5	8,830	14.3	4	0.0			
ECONOMIC AND LABOUR RIGHTS								
Subsidised contracts for female victims of gender-based violence.	none - Dec	umber nosn						
Substance Contracts for Termine Victims of gerioes -based viorence.	2003-100	2,764	I	4	0.1			
Subsidised contracts for substituting female victims of gender-base	sed violence		ber 2010					
Female victims of violence claiming the labour-market insertion benef	Be CD AT	490		0	0.0			
2006	II (KAI)	10,924	ı	52	0.5			
2007		13,291		56	04			
2008		16,883		40	0.2			
2009 2010		22,010		25	0.1			
Aid for change of address January 2005 to December 2010		25,512		26	0.1			
		7,864		3	0.0			
Financial aid granted, Art. 27 Comprehensive Law, 2006 to 31 Decemb	MF 2010	1,044		o	0.0			
Requests granted			0000000					
TEMPORARY RESIDENCE AND WORK PERMITS GRANTEI	TO FORE	IGN VICTIMS	OFGEND	EK-BASED VIC	LENCE			
March 2005 to December 2010	100.0	2,301	100.0	26	1.1			
1 January 2010 to 31 December 2010	35.8	823	30.8	8	1.0			
FATAL VICTIMS OF GENDER-BASED VIOLENCE								
1 January 2003 to 31 December 2010	100.0	545	100.0	2	0.4			
1 January 2010 to 31 December 2010	13.4	73	0.0	0	0.0			



POPULATION - 1 January 2010   Total population	MELILIA	т	OTAL	ь	felilla	Melilla %			
Total population	AIBBEEN	Vertical N	Number	Vertical N	Number	of TOTAL			
Vision   1994   15 and over   434   20,425,182   38.3   29,098   0.1	POPULATION - 1 January 2010								
COMPLAINTS OF GENDER-RASED VIOLENCE - January 2007 to December 2010   2007   2008   42,225   0 0,00   2009   315,540   0 0,00   2009   315,540   0 0,00   20010   334,105   0 0,00   20010   334,105   0 0,00   20010   334,105   0 0,00   20010   2	Total population	100.0	47,021,031	100.0	76,034	0.2			
2007   126,293   0	Women aged 15 and over	434	20,425,182	38.3	29,098	0.1			
142,125	COMPLAINTS OF GENDER-BASED VIOLENCE - January 2007 to December 2010								
142,125	2007		126,293		0	0.0			
### WOMEN WITH ACTIVE POLICE ASSISTANCE 31 December 2010  TOTAL number of women with active police assistance   100.0   95,597   100.0   116   0.1    Women with active police protection   33.3   31.850   66.4   77   0.2    PRISONNERS SERVING SENTENCES IN PENITENTIARY CENTRES FOR GENDER-BASED VIOLENCE OFFENSES 31 December 2010   100.0   5.030   100.0   15   0.3    ELECTRONIC MONITORING DEVICES FOR GENDER-BASED VIOLENCE   Number of active devices as of 31 December 2010   0.0   5.030   100.0   15   0.3    ELECTRONIC MONITORING DEVICES FOR GENDER-BASED VIOLENCE   Number of active devices as of 31 December 2010   0   0.0   5.030   100.0   15   0.3    ELECTRONIC MONITORING DEVICES FOR GENDER-BASED VIOLENCE   Number of active devices as of 31 December 2010   0   0.					170				
WOMEN WITH ACTIVE POLICE ASSISTANCE 31 December 2010					0				
Total number of women with active police assistance   100.0   95,597   100.0   116   0.1	2010		134,105		0	0.0			
Total number of women with active police assistance   100.0   95,597   100.0   116   0.1	WOMEN WITH ACTIVE POLICE ASSISTANCE 31 December	2010							
Women with active police protection   33.3   31.850   66.4   77   0.2			95.597	100.0	116	0.1			
100.0   5.030   100.0   15   0.3		33-3		66.4	77	0.2			
ELECTRONIC MONITORING DEVICES FOR GENDER-BASED VIOLENCE     Number of active devices as of 31 December 2010   0     O16 - GENDER-BASED VIOLENCE CALLS DEALT WITH BY TELE-ASSISTANCE AND LEGAL     ADVICE SERVICE, 3 September 2007 to 31 December 2010   100.0   226,904   100.0   511   0.2     Mask by user		NTRES FO	R GENDER-BA	SED VIOL	ENCE OFFENS	ES			
ELECTRONIC MONITORING DEVICES FOR GENDER-BASED VIOLENCE	31 December 2010								
Number of active devices as of 31 December 2010   O		100.0	5,030	100.0	15	0.3			
016 — GENDER-BASED VIOLENCE CALLS DEALT WITH BY TELE-ASSISTANCE AND LEGAL ADVICE SERVICE, 3 September 2007 to 31 December 2010  Total number of calls	ELECTRONIC MONITORING DEVICES FOR GENDER-B	ASED VI	DLENCE						
ADVICE SERVICE, 3 September 2007 to 31 December 2010  Total number of calls  Mask by user  Mask by friend/family members  Mask by friend/family members  214 48,533 22.5 115 0.2  Mask by other persons  27 6,163 4.5 23 0.4  ATENPRO USERS (Tele-assistance and protection service for victims of gender-based violence) - 31 December 2010  Registered since 2005  100.0 33,373 100.0 106 0.3  Registered users as of 31 December 2010  26.5 8,830 23.6 25 0.3  ECONOMIC AND LABOUR RIGHTS  Subsidised contracts for female victims of gender-based violence. 2003 - December 2010  Subsidised contracts for substituting female victims of gender-based violence. 2005 - December 2010  Subsidised contracts for substituting female victims of gender-based violence. 2005 - December 2010  490 0 0.0  Female victims of violence claiming the labour-market insertion benefit (RAI)  2006  10,924  42 0.4  2007  13,291 48 0.4  2008  16,883 52 0.3  2009  22,010 51 0.2  25,512 44 0.2  Add for change of address January 2005 to December 2010  Requents granted  1,044 0 0.0  TEMPORARY RESIDENCE AND WORK PERMITS GRANTED TO FOREIGN VICTIMS OF GENDER-BASED VIOLENCE  March 2005 to December 2010  1,3291 100.0 39 1.7  1,January 2005 to 31 December 2010  35.8 823 28.2 11 1.3	Number of active devices as of 31 December 2010					0			
3 September 2007 to 31 December 2010   100.0   226,904   100.0   511   0.2     Mask by user   75.9   172,208   73.0   373   0.2     Mask by friend/family members   21.4   48,533   22.5   11.5   0.2     Mask by friend/family members   21.4   48,533   22.5   11.5   0.2     Mask by other persons   2.7   6,163   4.5   23   0.4      ATENPRO USERS (Tele-assistance and protection service for victims of gender-based violence) - 31 December 2010   100.0   33,373   100.0   106   0.3     Unregistered since 2005   100.0   33,373   100.0   106   0.3     Unregistered users as of 31 December 2010   26.5   8,830   23.6   25   0.3      ECONOMIC AND LABOUR RIGHTS   26.5   8,830   23.6   25   0.3      ECONOMIC AND LABOUR RIGHTS   2.764   0   0.0     Subsidised contracts for substituting female victims of gender-based violence. 2003 - December 2010   2,764   0   0.0      Subsidised contracts for substituting female victims of gender-based violence. 2005 - December 2010   2,764   0   0.0      Female victims of violence claiming the labour-market insertion benefit (RAI)   2006   10,924   42   0.4   42   0.4   42   0.4   43,291   48   0.4   43,291		BYTELE	-ASSISTANCI	E AND LE	GAL				
Total number of ealls   100.0   226,904   200.0   511   0.2									
Made by user   75-9   172,208   73-0   373   0.2   Made by friend/family members   21.4   485,33   22.5   115   0.2   485,33   22.5   115   0.2   485,33   22.5   115   0.2   485,33   22.5   115   0.2   485,33   22.5   115   0.2   485,33   22.5   115   0.2   485,33   22.5   115   0.2   485,33   22.5   115   0.2   485,33   22.5   115   0.2   485,33   22.5   115   0.2   485,33   22.5   23.5   24.5   23   0.4   24.5   23   0.4   24.5   23   0.4   24.5   23   0.4   24.5   23   0.4   24.5   23   0.4   24.5   23   0.4   24.5   23   0.4   24.5   23   24.5   23   24.5   23   24.5   25   23   24.5   25   23   24.5   25   23   24.5   25   23   24.5   25   23   24.5   25   23   24.5   25   23   24.5   25   23   24.5   25   23   24.5   25   23   24.5   25   23   24.5   25   23   24.5   25   23   24.5   25   23   24.5   25   23   24.5   25   24.5   25   24.5   25   25   24.5   25   25   25   24.5   25   25   25   25   25   25   25		100.0	226 004	1000	611	0.0			
Made by other persons   2.7   6,163   4.5   23   0.4									
ATENPRO USERS (Tele-assistance and protection service for victims of gender-based violence) - 31 December 2010  Registered since 2005  100.0 33,373 100.0 106 0.3  Unregistered since 2005  Unregistered users as of 31 December 2010  26.5 8,830 23.6 25 0.3  ECONOMIC AND LABOUR RIGHTS  Subsidised contracts for female victims of gender-based violence. 2003 - December 2010  2,764 0 0.0  Subsidised contracts for substituting female victims of gender-based violence. 2005 - December 2010  2,764 0 0.0  Subsidised contracts for substituting female victims of gender-based violence. 2005 - December 2010  490 0 0.0  Female victims of violence claiming the labour-market insertion benefit (RAI)  2006  10,924 42 0.4  2007  10,924 42 0.4  2008  16,883 52 0.3  2009  22,010 51 0.2  2010  Aid for change of address January 2005 to December 2010  Requeste granted  Temporary RESIDENCE AND WORK PERMITS GRANTED TO FOREIGN VICTIMS OF GENDER-BASED VIOLENCE  March 2005 to December 2010  100.0 2,301 100.0 39 1.7  1January 2010 to 31 December 2010  1 January 2010 to 31 December 2010  1 January 2003 to 31 December 2010									
100.0   33,373   100.0   106   0.3						04			
100.0   33,373   100.0   106   0.3		ce for victi	ms of gender-	based vio	olence) -				
Registered users as of 31 December 2010   26.5   8,830   23.6   25   0.3	Registered since 2005	100.0	33,373	100.0		0.3			
ECONOMIC AND LABOUR RIGHTS Subsidised contracts for female victims of gender-based violence. 2003 - December 2010  2,764									
Subsidised contracts for female victims of gender-based violence. 2003 - December 2010  2,764 0 0.0  Subsidised contracts for substituting female victims of gender-based violence. 2005 - December 2010  490 0 0.0  Female victims of violence claiming the labour-market insertion benefit (RAI)  2006 10,924 42 0.4  2007 13,291 48 0.4  2008 16,883 52 0.3  2009 22,010 51 0.2  2010 51 0.2  2010 51 0.2  205,512 44 0.2  Aid for change of address January 2005 to December 2010  7,864 27 0.3  Financial aid granted, Art. 27 Comprehensive Law, 2006 to 31 December 2010  Requests granted  1,044 0 0.0  TEMPORARY RESIDENCE AND WORK PERMITS GRANTED TO FOREIGN VICTIMS OF GENDER-BASED VIOLENCE  March 2005 to December 2010 100.0 2,301 100.0 39 1.7  1 January 2010 to 31 December 2010 35-8 823 28-2 11 1.3  FATAL VICTIMS OF GENDER-BASED VIOLENCE  1 January 2003 to 31 December 2010 100.0 545 100.0 2 0.4	Registered users as of 31 December 2010	20.5	8,830	23.6	25	0.3			
2,764   0   0.0	ECONOMIC AND LABOUR RIGHTS								
Subsidised contracts for substituting female victims of gender-based violence. 2005 - December 2010  490 0 0 0.0  Female victims of violence claiming the labour-market insertion benefit (RAI)  2006 10,924 42 0.4  2007 13,291 48 0.4  2008 16,883 52 0.3  2009 22,010 51 0.2  2010 51 0.2  2010 51 0.2  25,512 44 0.2  Aid for change of address January 2005 to December 2010  7,864 27 0.3  Financial aid granted, Art. 27 Comprehensive Law, 2006 to 31 December 2010  Requests granted  1,044 0 0.0  TEMPORARY RESIDENCE AND WORK PERMITS GRANTED TO FOREIGN VICTIMS OF GENDER-BASED VIOLENCE  March 2005 to December 2010 100.0 2,301 100.0 39 1.7  1 January 2010 to 31 December 2010 35-8 823 28.2 11 1.3  FATAL VICTIMS OF GENDER-BASED VIOLENCE  1 January 2003 to 31 December 2010 100.0 545 100.0 2 0.4	Subsidised contracts for female victims of gender-based violence.	2003 - Dec							
A 90	Subsidized contracts for substituting female victims of gender-ha	red violence		her 2010	0	0.0			
10,924   42   0.4     2007   13,291   48   0.4     2008   16,883   52   0.3     2009   22,010   51   0.2     2010   25,512   44   0.2     Ald for change of address January 2005 to December 2010   7,864   27   0.3     Financial aid granted, Art. 27 Comprehensive Law, 2006 to 31 December 2010   1,044   0   0.0     Requests granted   1,044   0   0.0     TEMPORARY RESIDENCE AND WORK PERMITS GRANTED TO FOREIGN VICTIMS OF GENDER-BASED VIOLENCE     March 2005 to December 2010   100.0   2,301   100.0   39   1.7     1 January 2010 to 31 December 2020   35.8   823   28.2   11   1.3     FATAL VICTIMS OF GENDER-BASED VIOLENCE     1 January 2003 to 31 December 2020   100.0   545   100.0   2   0.4	Substituting schale victims of generation	SCIA WIGHCING		2010	0	0.0			
2007 13,291 48 0.4 2008 16,883 52 0.3 2009 22,010 51 0.2 2000 25,512 44 0.2  Aid for change of address January 2005 to December 2010  Requests granted, Art. 27 Comprehensive Law, 2006 to 31 December 2010  Requests granted 1,044 0 0.0  TEMPORARY RESIDENCE AND WORK PERMITS GRANTED TO FOREIGN VICTIMS OF GENDER-BASED VIOLENCE  March 2005 to December 2010 100.0 2,301 100.0 39 1.7 1 January 2010 to 31 December 2010 35.8 823 28.2 11 1.3  FATAL VICTIMS OF GENDER-BASED VIOLENCE 1 January 2003 to 31 December 2010 100.0 545 100.0 2 0.4		fit (RAI)	100000000000000000000000000000000000000						
2008 16,883 52 0.3 2009 22,010 51 0.2 2010 25,512 44 0.2  Aid for change of address January 2005 to December 2010 7,864 27 0.3  Financial aid granted, Art. 27 Comprehensive Law, 2006 to 31 December 2010 Requests granted 1,044 0 0.0  TEMPORARY RESIDENCE AND WORK PERMITS GRANTED TO FOREIGN VICTIMS OF GENDER-BASED VIOLENCE  March 2005 to December 2010 100.0 2,301 100.0 39 1.7 1 January 2010 to 31 December 2010 35.8 823 28.2 11 1.3  FATAL VICTIMS OF GENDER-BASED VIOLENCE 1 January 2003 to 31 December 2010 100.0 545 100.0 2 0.4									
22,010   51   0.2									
Aid for change of address January 2005 to December 2010  7,864  27  0,3  Financial aid granted, Art. 27 Comprehensive Law, 2006 to 31 December 2010  Requests granted  1,044  0  0,0  TEMPORARY RESIDENCE AND WORK PERMITS GRANTED TO FOREIGN VICTIMS OF GENDER-BASED VIOLENCE  March 2005 to December 2010  100.0  2,301  100.0  39  1.7  1 January 2010 to 31 December 2010  35.8  823  28.2  11  1.3  FATAL VICTIMS OF GENDER-BASED VIOLENCE  1 January 2003 to 31 December 2010  100.0  545  100.0  2  0.4	,		22,010		51	0.2			
7,864   27   0.3			25,512	<u> </u>	44	0.2			
1,044   0   0.0			7,864		27	0.3			
TEMPORARY RESIDENCE AND WORK PERMITS GRANTED TO FOREIGN VICTIMS OF GENDER-BASED VIOLENCE  March 2005 to December 2010 100.0 2,301 100.0 39 1.7  1 January 2010 to 31 December 2010 35.8 823 28.2 11 1.3  FATAL VICTIMS OF GENDER-BASED VIOLENCE  1 January 2003 to 31 December 2010 100.0 545 100.0 2 0.4		ber 2010							
March 2005 to December 2010 100.0 2,301 100.0 39 1.7 1 January 2010 to 31 December 2010 35.8 823 28.2 11 1.3  FATAL VICTIMS OF GENDER-BASED VIOLENCE 1 January 2003 to 31 December 2010 100.0 545 100.0 2 0.4									
1 January 2010 to 31 December 2010 35.8 823 28.2 11 1.3  FATAL VICTIMS OF GENDER-BASED VIOLENCE  1 January 2003 to 31 December 2010 100.0 545 100.0 2 0.4	TEMPORARY RESIDENCE AND WORK PERMITS GRANTEI	TO FORE	IGN VICTIMS	OF GEND	ER-BASED VIO	LENCE			
1 January 2010 to 31 December 2010 35.8 823 28.2 11 1.3  FATAL VICTIMS OF GENDER-BASED VIOLENCE  1 January 2003 to 31 December 2010 100.0 545 100.0 2 0.4	March 2005 to December 2010				39	17			
1 January 2003 to 31 December 2010 100.0 545 100.0 2 0.4	1 January 2010 to 31 December 2010	35-8		28.2		1.3			
1 January 2003 to 31 December 2010 100.0 545 100.0 2 0.4	FATAL VICTIMS OF GENDER-BASED VIOLENCE								
		100.0	545	100.0	2	0.4			
134 73 0.0 0 0.0		12.4	73	0.0	0	0.0			